




(in 160-16)





STAR TRAC WEXEL THROWDOWN

2023 PRODUCT CATALOG



## **TABLE OF CONTEN**

### **CORE HEALTH & FITN**

### **STAIRMASTER HIGH I** 9

- StepMills
- HIIT Circuit

### **THROWDOWN** 3

- Rigs and Storage
- Storage

- FIT Accessories • Free weights
- Customization

### **NAUTILUS STRENGTH**

- One
- HumanSport
  - Leverage Plate Loaded
- Impact • Instinct

Inspiration

- Multi-Stations
- **STAR TRAC CARDIO**
- 10 Series

8 Series

- 4 Series
  - S Series

### 6 **CONNECTED PERFOF**

- OpenHub
- Programs

### **WEXER**

- Wexer Virtual
- Web Play

### 8 **SCHWINN GROUP CY**

Bikes

### 9 **INSTRUCTOR EDUCA**



TABLE OF CONTENTS

NITENITO	
DNTENTS	
& FITNESS	4
HIGH INTENSITY	10
	10
	26
	26
<ul><li>XTR</li><li>Storage</li><li>FBR</li></ul>	
FXD Bench     ABR	
RENGTH	64
	04
umanSport • Benches everage • Racks	
ate Loaded • Customization ulti-Stations	
ARDIO	114
Series Series	
PERFORMANCE	132
ograms • Wexer	
	138
Web Player and App     Wexer SDK/API	
OUP CYCLING	142
Console     Customization	· ·
	. – •
EDUCATION	152
ERVICE	158

## CORE HEALTH & FITNESS

At Core, we bring innovative health and fitness brands to the global market. We press into the future of fitness to ensure the creation of quality products and programing that meet the needs of an ever-evolving industry.

## **SECTION 1**



## 





### A GLOBAL FITNESS COMPANY

Core Health & Fitness is a global fitness provider. With headquarters in Vancouver, Washington, we have global manufacturing, sales and support with offices in North and South America, Europe, Asia and the Middle East. We understand the importance of a worldwide presence and recognize the benefits of well networked partnerships.

Our promise is to maximize customer delight and trust. It is our job to go above and beyond to create memorable customer experiences and surpass your expectations. We endeavor to create strong relationships and lifelong brand advocates by delivering a world-class customer experience.

### **VERTICAL INTEGRATION**

Core Health & Fitness is a vertically integrated company. Our manufacturing facility in Xiamen, Fujian, China produces our high-end commercial fitness products.

With a focus on financial consolidation, quality control and supply chain integration, we are continually improving operations with the future of the fitness industry at the focal point of our planning.

In addition to manufacturing our own products, Core Health & Fitness is the OEM provider for many top tier brands in the fitness industry. This diverse portfolio has allowed us to expand on manufacturing capabilities while also mitigating risk.

When faced with the COVID-19 pandemic, Core Health & Fitness was able to increase manufacturing volume by pivoting with the increased production of home fitness equipment. This agility, backed by a dedicated and skilled workforce, further exemplifies our continued dedication to producing the best equipment in the industry.

Built in 2003, our facility features over 1M square feet of manufacturing space, research and development laboratories as well as executive and administrative offices. A leading-edge manufacturing area boasts continuous-flow assembly lines, electronic assembly, metal fabrication and weld shops.

The ongoing expansion of development and manufacturing capabilities emphasizes our commitment to continually raise the benchmark for value and guality in fitness and health products and services. Our manufacturing facility implements Continuous-Flow Manufacturing (CFM) and Quality Improvement Programs (QIP), providing continuous product and process improvements.

## **CORE VALUES**

### **PLAY TO WIN**

We cultivate employees who want to be part of a team; that are passionate about our industry, our products and our success. We value employees who excel in a fast-paced team environment and that want to play to win.

### **KEEP SCORE**

Do the math, ensuring we are using our time and resources effectively towards a common goal. We believe financial rigor drives our efforts.

### **OWN IT**

We own it from start to finish; we do what we say we will do. If a commitment cannot be met, we communicate and find alternative solutions. We ultimately earn the trust of our partners, achieving the right results.

### **CHANGE IT UP**

moving forward.

### ALL IN

We know greatness is not achieved with less than everything we got. As one team, all in together, we strive for breakthrough results and push ourselves to be the best. We are motivated and passionate about our actions and the results.

### **FIND A WAY**

We find a way to create results where others cannot; the words "no" and "failure" are not a part of our vocabulary. We get the job done in spite of any obstacles, and our success is defined by the value we deliver, to our people and our customers.

### SPEAK UP

We value your input - Speak up. No idea will ever materialize into success if it remains inside someone's head. All ideas gualify; best idea wins. No silent suffering.

2023 | CORE HEALTH & FITNESS

### VIRTUAL INNOVATION CENTER TOUR!

See all that Core Health & Fitness has to offer; scan the QR code and explore our Lake Forest, California Innovation Center




We are empowered to change it up. Dynamic environments call for dynamic solutions. We will look for "what's possible", not settle for "what is", and keep

### CREATING POSITIVE IMPACT THROUGH THOUGHTFUL ACTION

At Core Health & Fitness our values go beyond a list of ideals. We embrace our humanity and focus on those things we can do to make a positive impact in our local and global communities. We know the past, present and future hold equal weight so we assess our actions and make important choices to assure we leave the world a better place than when we entered.

With focus on Sustainability, Wellbeing and Community, Core Health & Fitness is continually finding ways to strengthen our foundation to share our passion for fitness and our sense of responsibility to protect the future of it.





Communities are powered by the human need to connect, and they empower their members to lift each other up. This support particularly from a fitness community crosses all social and physical boundaries.

Our goal is to be the catalyst that brings people together through fitness to accomplish more than they could individually. We meet this goal by participating in events like *Together*, *We Ride* virtual marathons *Cycle for Survival* and *First Tee YMCA*.



The successful growth and resilience of the fitness industry is dependent on meeting the needs of today without compromising the success of future generations.

Core strives to meet this challenge by committing to the United Nations Sustainable Development Goals and follow the Plan-Do-Check-Act framework to become ISO 14001 certified. Our key target areas are to design out waste and pollution in our packaging and to maximize transportation efficiency, as well as actively address welding, injection molding, and assembly processes at the factory that have negative environmental impact.





At Core, Wellbeing is the pursuit of activities and lifestyle choices that make us physically and mentally healthier, which is both integral to the successful business models of our customers, as well as part of the necessary foundation for our ability as a global team to support those customers effectively.



For more than four decades, StairMaster has been bringing innovation to the human experience in an unmatched workout that delivers results. Through climbing people have connected with StairMaster and Jacobs Ladder to raise their heart rates and burn calories faster with a line-up of products known to be "easier to work harder on." StairMaster is the workout that everyone loves to hate.

## **SECTION 2**



## **OWN THE SUMMIT**

### WHAT WE'RE KNOWN FOR

The #1 name in cardio High intensity Reliable products Delivers quick results A reputable, trustworthy company





### ORIGINAL AND REVOLUTIONARY

The StairMaster 10G marks a revolutionary shift in stair-climbing technology. The innovative new design features the OverDrive Training Mode that simulates carrying or pushing a load up stairs, for the most intense climbing workout. The 10G's advancements all focus on delivering the best climbing experience ever created. User-focused features include the widest and deepest stepping surface and lowest step-up height in the industry, ergonomic handrails to support multiple climbing positions and an all new drive train that delivers smooth, quiet performance. SEE PAGES 132-137 FOR CONSOLE

8Gx





Established in 1983, StairMaster is celebrating 40 years of Killer Cardio. With the introduction of the NEW and IMPROVED 8Gx, StairMaster continues to dominate climbing with the best equipment in the industry. The Jacobs Ladder X ladder climbing exercise machine is designed specifically for training fitness enthusiasts, athletes, and professionals. JLX marks the first major redesign to Jacobs Ladder in over 20 years, and offers four different climbing positions to train different muscle groups at different intensity levels. The JLX also features a redesigned display and dashboard, providing more feedback and information on workout intensity levels based on speed.

THE REAL PROPERTY.









Answering the call for a StepMill that can fit into more spaces and reach more users, we are excited to introduce the muchanticipated StairMaster 4G. As the newest addition to the StairMaster family, the 4G delivers the same heart-pounding StepMill workout with a great calorie burn through a low-impact stair climb. Designed to fit perfectly into hospitality, boutique, and multihousing training centers, the 4G has harnessed the quality members have experienced over the past 4 years with the 10G and the recently launched 8Gx. With a footprint of 54" x 29" and a height clearance of only 8 feet, the 4G is the solution this market has been missing.



#### **CONSOLES AND PVS**



PVS

LCD

```
10"
        EMBEDDED
```

**10G** 

8Gx

STEP SURFACE

STEP UP HEIGHT

RECOMMENDED CEILING

HEART RATE MEASUREMENT

STEP HEIGHT

STEP RATE

HEIGHT

SYSTEM

DISPLAY

MATERIAL

LENGTH

WIDTH

HEIGHT

CONTROLS

ACCESSORIES

MAX USER WEIGHT

CUSTOMIZABLE

PRODUCT WEIGHT

SHIPPING WEIGHT

SHIPPING DIMENSIONS

STANDARD COLOR OPTIONS



CONSOLES AND PVS





	BASE FEATURES
STEP SURFACE	12in (30 cm) Deep x 22in (56cm) Width
STEP HEIGHT	8in (20cm)
STEP RATE	25 Levels ranging from 24-190 steps per minute
STEP UP HEIGHT	9in (23cm)
RECOMMENDED CEILING HEIGHT	10' (305cm)
HEART RATE MEASUREMENT SYSTEM	Telemetry and contact HR (Bluetooth with embedded display)
CONTROLS	Easily accessible Hot Bar® is located closer to the user with one-finger speed and elevation controls, integrated stop button and contact heart rate grips
DISPLAY	Choose from LCD, 10" or 15" OpenHub display options
ACCESSORIES	Multiple bottle and accessory holders, LCD and 10" displays pre-wired for 8 Series PVS entertainment, 800/900MHz receivers, and tablet holder
MAX USER WEIGHT	400lb (181KG)
	FRAME
MATERIAL	Powder Coated Steel Frame
CUSTOMIZABLE	Paint color options approval required
STANDARD COLOR OPTIONS	Matte Black (-60)
LENGTH	63in (160cm)
WIDTH	34in (86cm)
HEIGHT	83in (210cm)
PRODUCT WEIGHT	646LB (293KG)
SHIPPING DIMENSIONS	50in x 33in x 83in (126cm x 85cm x 210cm)
SHIPPING WEIGHT	807LB (366KG)

BASE FEATURES

8in (20cm)

9in (23cm)

10' (305cm)

400lb (181KG)

Matte Black (-60)

58in (147cm)

34in (86cm)

80in (203cm)

498LB (226KG)

597LB (271KG)

FRAME

Powder Coated Steel Frame

Paint color options approval required

52in x 38in x 50in (133cm x 96cm x 128cm)

display)

10in (25 cm) Deep x 22in (56cm) Width

25 Levels ranging from 24-190 steps per minute

Telemetry and contact HR (Bluetooth with embedded

tion controls, stop button and contact heart rate grips

displays pre-wired for 8 Series PVS entertainment, 800/900MHz receivers, and tablet holder

Choose from LCD, 10" or 15" OpenHub display options Multiple bottle and accessory holders, LCD and 10"

New handrail design features integrated speed and eleva-

### NEW



CONSOLES AND PVS





10"

**CONSOLES AND PVS** 

10"

EMBEDDED



**4G** 

STEP STEP STEP STEP HEAR

> SYSTE CONTI

> > DISPL

ACCES

MAX U

MATE CUSTO STANE LENGT

WIDTH HEIGH PROD



EMBEDDED

2023 | CORE HEALTH & FITNESS

**STAIRMASTER / SECTION 2** 

LCD

PVS

14

	BASE FEATURES
STEP SURFACE	10in x 18in (27cm x 46cm)
STEP HEIGHT	7in (18cm)
STEP RATE	20 Levels ranging from 24-162 steps per minute
STEP UP HEIGHT	14in (35.5cm) to first flat step
HEART RATE MEASUREMENT SYSTEM	Telemetry and contact HR (Bluetooth with embedded display)
CONTROLS	Handrail design features integrated speed controls, stop button and contact heart rate grips
DISPLAY	Choose from 10" non-touch, 10" touch or 15" OpenHub display options
ACCESSORIES	Convenient bottle and/or accessory holder, console pre- wired for PVS entertainment
MAX USER WEIGHT	350lb (159KG)
	FRAME
MATERIAL	Powder Coated Steel Frame
CUSTOMIZABLE	Paint color options approval required
STANDARD COLOR OPTIONS	Matte Black (-60)
LENGTH	54in (137cm)
WIDTH	29in (74cm)
HEIGHT	64in (163cm)
PRODUCT WEIGHT	348 LB (158KG)
SHIPPING DIMENSIONS	49in x 30in x 43in (125cm x 76cm x 109cm)
SHIPPING WEIGHT	249LB (113KG)

### **FREECLIMBER 8FC**

	BASE FEATURES
SURFACE	Soft Trac Cushion
P HEIGHT	1 to 14in (2.5 to 36cm)
P RATE	24-174 steps per minute
PUP HEIGHT	N/A
RT RATE MEASUREMENT	Telemetry and contact HR (Bluetooth with embedded display)
TROLS	Display
LAY	Choose from LCD, 10" or 15" OpenHub display options
ESSORIES	Multiple bottle and accessory holders, LCD and 10" displays pre-wired for 8 Series PVS entertainment, 800/900MHz receivers, and tablet holder
USER WEIGHT	350lb (159KG)
	FRAME
ERIAL	Powder Coated Steel Frame
TOMIZABLE	Paint color options approval required
IDARD COLOR OPTIONS	Matte Black (-60)
GTH	43in (110cm)
гн	27in (69cm)
ΗT	68in (173cm)
DUCT WEIGHT	187LB (85KG)
PING DIMENSIONS	46in x 30in x 44in (117cm x 76cm x 113cm)
PING WEIGHT	249LB (113KG)

### **JACOBS LADDER X**



BASE FEATURES	
RECOMMENDED CEILING HEIGHT	8.5ft (259cm)
ACCESSORIES	Jacobs Ladder Waist Belt
MAX USER WEIGHT	350LB (159KG)
	FRAME
MATERIAL	Frame: Welded Tubular Steel Rungs: 2"" Solid Maple with UV Cured Acrylic Coating Case: ABS Plastic
LENGTH	80in (203cm)
WIDTH	30.5in (77.5cm) (37.25in (95cm) With Removable Cupholders Attached)
HEIGHT	69.5in (177cm)
PRODUCT WEIGHT	345LB (156KG)
SHIPPING DIMENSIONS	32in x 83in x 79in (81cm x 211cm x 201cm)
SHIPPING WEIGHT	422LB (191KG)

RECO HEIGH ACCE MAX (

MATE

LENG WIDTH HEIGH PROD SHIPP SHIPP

### **JACOBS LADDER 2**



ACCESSORIES Jac	t (229cm) obs Ladder Waist Belt, Stability Bars Ib (159KG)
	· · ·
MAX USER WEIGHT 350	lb (159KG)
	FRAME
MATERIAL	igs: Steel Tube with Polyurethane Sleeve ie: ABS/Polyethylene
LENGTH 76ir	n (193cm)
<b>WIDTH</b> 27.3	25in (69cm)
HEIGHT 65.4	5in (166cm)
PRODUCT WEIGHT 300	LB (136KG)
SHIPPING DIMENSIONS 29in	n x 77.5in x 71in (74cm x 197cm x 180cm)
SHIPPING WEIGHT 362	

\*Light commercial/residential unit only



RECO HEIG MAX MAT LENG WID HEIG PRO SHIP SHIP

### **JACOBS LADDER**

	BASE FEATURES
OMMENDED CEILING äht	65.5in (166cm)
ESSORIES	Jacobs Ladder Waist Belt, Stability Bars
USER WEIGHT	350LB (159KG)
	FRAME
ERIAL	Frame: Welded Tubular Steel Rungs: Solid Maple Case: ABS/Polyethylene
GTH	76in (193cm)
гн	31.25in (79cm)
нт	65.5in (166cm)
DUCT WEIGHT	325LB (147KG)
PING DIMENSIONS	33.5in x 77.5in x 72in (85cm x 197cm x 183cm)
PING WEIGHT	357LB (162KG)

### **STAIRWAY GTL**

	BASE FEATURES
RECOMMENDED CEILING HEIGHT	8.5ft (259cm)
MAX USER WEIGHT	275 LB (125 KG)
	FRAME
MATERIAL	Frame: Welded Tubular Steel Stairs: Steel with Polyvinyl Tread Case: ABS Plastic Handle: Powder-coated Steel Tube
LENGTH	54in (137cm)
WIDTH	30.5in (77cm)
HEIGHT	75.5in (192cm)
PRODUCT WEIGHT	300LB (136KG)
SHIPPING DIMENSIONS	32in x 60in x 82in (81cm x 152cm x 208cm
SHIPPING WEIGHT	365LB (166KG)



## HIIT CIRCUIT

StairMaster<sup>®</sup> knows what it takes to make the toughest workouts; pioneering the stepmill and taking HIIT to the next level. Our innovative line of HIIT products create a complete circuit that can fit in any space; featuring our HIITMillX, HIIT Rower, HIIT Bike and HIIT UBE. Add our BoxMaster or 10G and you've got the best HIIT circuit available.



### **HIITMILL AND** HIITMILLX

### **HIIT BIKE™**



The StairMaster HIITMill and HIITMIIIX are self-powered speed and strength training tools designed to build explosive power. These High-Intensity machines deliver an effective resistance training platform that captures the benefits of speed and agility training, lateral training and sled training. Users can now push, drive and sprint with the resistance of a sled, safely and with a smaller footprint. Choose the HIITMillX and add Farmer's Carry to that list of capabilities.

Tested to withstand 1400 LB of force, the StairMaster HIIT Bike<sup>™</sup> offers a robust design and features dual action wind Bike is designed to push you past your breaking point and keeps working long after you can't.





resistance that provides a total body cardio workout. The HIIT

### HIIT UBE™



When it comes to discipline and perseverance, few workouts will challenge you more than those on the Upper Body Ergometer. Whether used in a rehabilitation setting or high performance fitness center, the HIIT UBE adjustable tower, convertible crank arms and comfortable grips let you tailor the workout with the right range of motion for your shoulders, back, wrists, and elbows. An optional ramp and removable bench allows wheelchair access and meets ADA criteria.



## **HIIT CONSOLE**

The StairMaster HIIT console makes great HIIT workouts even more effective. Track your workout with detailed metrics, follow one of the built in workout programs, and connect your phone via Bluetooth to save and share your workout. The console also comes equipped with ANT+ giving you the ability to pair with heart rate trackers and connect to group displays. The HIIT Console comes standard on StairMaster HIIT products.

- Simple, easy to read backlit display
- Easy to use programmable time, distance, calories, time interval, and calorie interval programs
- Bluetooth connectivity to share your information to your favorite tracking app
- Displays heart rate broadcast from ANT+ or 5kHz heart rate straps
- ANT+ allows you to display data on leaderboards with tracking software
- Standard on HIIT Rower, HIITMill, HIITMill X, HIIT Bike & HIIT UBE

C1-1-11-1-1-1	
StairMaster	
<u>∞ ¦08</u>	٢
<u>● ~ 24</u>	۲
- :42	No. 1 Mar
_ 41	O
• •	0

### HIIT PROGRAMMING



From the makers of the toughest workouts in the gym, comes a tough, engaging and scientifically backed High Intensity Interval Training program. Have your trainers and coaches HIIT certified by our Master Trainers, leverage our unique HIIT products to attract members and learn to market your own exciting HIIT program to create a new source of revenue for your facility.

### HIITSKI



StairMaster



SEE PAGES 152-157 FOR MORE ON OUR EDUCATION PROGRAMMING

## COMING IN 2023.







ruman i	1 1

CONSOLE



### HIITMILL® X 9-4680

LENGTH	78 in (197 cm)
WIDTH	55 in (140 cm)
HEIGHT	66 in (167 cm)
RESISTANCE SYSTEM	Magnetic resistance brake with resistance control lever
BELT TYPE	3mm PVC cushioned (compatible with plastic field cleats)
INCLINE RANGE	Fixed 11-degree incline
DECK TYPE	MDF with phenolic coating
RUNNING AREA	23 in Wide
STEP-ON HEIGHT	7.5 in (19 cm)
FARMER'S CARRY LIFT ARMS	Yes
CONSOLE	StairMaster HIIT
POWER REQUIREMENT	Self-powered walking, running and pushing
MAX USER WEIGHT	350 LB (159KG)
WATER BOTTLE HOLDER	Yes
FRAME CONSTRUCTION	Heavy-gauge welded steel construction
COLOR SCHEME	Black and Silver
FINISH	Electro-static powder-coat
MACHINE WEIGHT	441LB (220 KG)
SHIPPING DIMENSIONS	40.94 in x 82.3 in x 33.86 in (104 cm x 209 cm x 86 cm)
SHIPPING WEIGHT	553 LB (251 KG)



### HIITMILL<sup>®</sup> 9-4670

LENGTH	78 in (197 cm)
WIDTH	38 in (95 cm)
HEIGHT	66 in (167 cm)
RESISTANCE SYSTEM	Magnetic resistance brake with resistance control lever
BELT TYPE	Multi-ply maintenance free
INCLINE RANGE	Fixed 11-degree incline
DECK TYPE	MDF with phenolic coating
RUNNING AREA	23 in Wide
STEP-ON HEIGHT	7.5 in (19 cm)
FARMER'S CARRY LIFT ARMS	No
CONSOLE	StairMaster HIIT
POWER REQUIREMENT	Self-powered walking, running and pushing
MAX USER WEIGHT	350 LB (159KG)
WATER BOTTLE HOLDER	Yes
FRAME CONSTRUCTION	Heavy-gauge welded steel construction
COLOR SCHEME	Black and Silver
FINISH	Electro-static powder-coat
MACHINE WEIGHT	382 LB (173 KG)
SHIPPING DIMENSIONS	40.94 in x 82.3 in x 33.86 in (104 cm x 209 cm x 86 cm)
SHIPPING WEIGHT	494 LB (224 KG)





### **HIIT BIKE 9-4650**

LENGTH	51 in (130 cm)
WIDTH	29 in (74 cm)
HEIGHT	58 in (147 cm)
RESISTANCE TECHNOLOGY	Dual action wind resistance
SEAT	Airfit Saddle
SEAT ADJUSTMENT	Height - pop pin, Fore/Aft - micro-adjustment
PEDAL SYSTEM	Morse Taper
WATER BOTTLE HOLDER	Yes
COLOR SCHEME	Wrinkle Black
FRAME CONSTRUCTION	Heavy-gauge welded steel construction
FINISH	Electro-static powder-coat
CONSOLE	StairMaster HIIT
POWER REQUIREMENT	NA
MAX USER WEIGHT	350 LB (159KGs)
USER HEIGHT RANGE	4 ft 11 in to 6 ft 8 in (150 to 203 cm)
MACHINE WEIGHT	146 LB (66KG)
SHIPPING DIMENSIONS	50 in x 21 in x 27 in (127 cm x 53 cm x 68 cm)
SHIPPING WEIGHT	168 LB (76 KG)

### **HIIT UBE 9-4660**

LENGTH	70 in (178 cm)
LENGTH WITHOUT RAMP	48 in (121 cm)
WIDTH	36 in (92 cm)
HEIGHT	Up to 73 in (178 cm)
SEAT	Removable bench for seated or standing workouts
RESISTANCE LEVELS	Dual action wind resistance
TRANSMISSION	Twin belt transmission
TRANSPORT WHEELS	Yes
CONSOLE	StairMaster HIIT
POWER REQUIREMENT	NA
MAX USER WEIGHT	350 LB (159 KG)
WATER BOTTLE HOLDER	Yes
FRAME CONSTRUCTION	Heavy-gauge welded steel construction
COLOR SCHEME	Silver
FINISH	Electro-static powder-coat
STORAGE	Removable bench storage
MACHINE WEIGHT	320 LB (145 KG)
SHIPPING DIMENSIONS	31in x 59in x 42in (79cm x 150cm x 107cm)
SHIPPING WEIGHT	388 LB (176 KG)



**OPTIONAL RAMP 718-5637-26** 

### **HIIT ROWER 9-4690**

LENGTH



CONSOLE



WIDTH	26.5 in (68 cm)	
SEAT HEIGHT	14 in (35 cm)	
MONORAIL LENGTH	53.7 in (137 cm)	
DRIVE SYSTEM	Nickel plated steel chain	
RESISTANCE TECHNOLOGY	Isokinetic fan resistance offers unlimited workout options, while fan dampening system allows for increased or decreased work- loads at a given stroke rate	
CHAIN OR CORD	Nickel-Plated Steel Chain	
CHAIN/CORD HOUSING	Partially Enclosed	
CONSOLE	StairMaster HIIT	
MAX USER WEIGHT	350 LB (159KG)	
WATER BOTTLE HOLDER	Yes	
FRAME CONSTRUCTION	Heavy-gauge welded steel and aluminum construction	
COLOR SCHEME	Wrinkle Black	
FINISH	Electrostatic Powder Coating for long lasting durability	
STORAGE	Disconnecting at center point	
MACHINE WEIGHT	82 LB (37 KG)	
SHIPPING DIMENSIONS	22 in x 57 in x17 in (56 cm x 145 cm x 43 cm)	
SHIPPING WEIGHT	90 LB (41 KG)	

96 in (244 cm)



### **BOXMASTER PRO 9BM-K9601**

HEI	GH	Г		
WIE	тн			
LEN	IGT	Н		
# S'	TRI	KING	G P/	4
# T(	owe	ERS		
USE	ER H	IEIG	нт	F
MA	x U	SER	W	EI
кіс	ΚP	AD	OP	ГІ
FR/	ME	co	NS	T
co	LOR	sc	HE	M
MA	сні	NE	WE	G
SHI	PPI	NG	DIN	IE
SHI	PPI	NG	WE	IG



**OPTIONAL BASEPLATE 400-1120** 

### StairMaster 🕕 $\bigcirc$ ♥ 158 0 0 1:08 0 319 1 24 ۲ 8 :42 No. 1 41 ۲ $\odot$ $\bigcirc$ $\bullet$ $\bigcirc$

### HIIT CONSOLE

DISPLAY TYPE	Fixed Segment LCD	
DISPLAY AREA	13.8in <sup>2</sup>	
BACKLIGHT	Yes	
# METRICS DISPLAYED	5	
# PROGRAMS	5	
CUSTOM PROGRAMS	5 (Time, Distance, Calories, Time Interval, Calorie Interval)	
POWER REQUIREMENT	Power two C cell batteries or an optional external power supp can be ordered	
5 GHZ HEART RATE	Yes	
ANT+ HEART RATE	Yes	
ANT+ L. BOARD SIGNAL	Yes	
BLE CONNECTIVITY	Yes	
MULTI-LANGUAGE OPTIONS	No	
QUICK START OPTIONS	Yes	
BLUETOOTH DATA TRACKING	Yes	
USB SOFTWARE UPLOAD	Yes	



HEIGHT	82 in (208 cm)
WIDTH	75 in (185 cm)
LENGTH	73 in (183 cm)
# STRIKING PADS	12
# TOWERS	4
USER HEIGHT RANGE	5 ft to 6 ft 10 in (152.4 cm to 208 cm)
MAX USER WEIGHT	NA
KICK PAD OPTION	Yes
FRAME CONSTRUCTION	Heavy-gauge welded steel construction
COLOR SCHEME	Black/Red
MACHINE WEIGHT	1214LB (551 KG)
SHIPPING DIMENSIONS	88in x 88in x 44in (224cm x 224cm x 112cm)
SHIPPING WEIGHT	1293 LB (586 KG)



	82 in (208 cm)
	33 in (84 cm)
	30 in (76 cm)
DS	12
	1
RANGE	5 ft to 6 ft 10 in (152.4 cm to 208 cm)
IGHT	NA
ION	Yes
RUCTION	Heavy-gauge welded steel construction
1E	Black/Red
GHT	222 LB (100 KG)
ENSIONS	20in x 70in x 21in (51cm x 178cm x 53cm)
GHT	246 LB (112 KG)



**OPTIONAL KICK PAD 731-5674** 

### **BOXMASTER PRO QUAD 9BM-K9604**

## THROWDOWN® **PUSHING BOUNDARIES**

For 20 years, Throwdown has offered unique workout opportunities that add diversity and challenge to any exercise routine. From functional training zones to boxing, mixed martial arts and more, Throwdown products are the differentiator in any facility.

## **SECTION 3**



## **PUSHING BOUNDARIES**

### WHAT WE'RE KNOWN FOR

Reliable products

Engaging, flexible workouts

The equipment used by serious athletes





## FUNCTIONAL IMPACT TRAINING



### ALPHA XTC RIG SERIES

## XTC STANDARD AND COMPACT RIGS



The Alpha XTC Rigs maximize your valuable training space while optimizing your facilities ability to offer the programming that fits members' needs. With built-in suspension points and the ability to add Olympic squat stations, the Alpha XTC is the perfect solution whether you're looking to add or enhance your personal or sma II group training offerings.



The XTC is a hyper flexible rig, carefully engineered to create training zones for groups of members to train simultaneously. Constructed with 4' cross member bars, the XTC comes available in both Standard and Compact configurations to accommodate various spaces and group sizes. With a variety of station attachments, the XTC rigs are ideal for functional training.



### **CUSTOMIZATION**



Your space is unique, your members and trainers have specific needs. You have a brand that needs to be represented throughout your facility. Throwdown can meet and exceed your expectations. Our XTC Rigs are hyper flexible and carefully engineered so that they may be configured to fit the space and training programs designed by your instructors.

### **ALPHA XTC RIGS**

### ALPHA XTC ADD ONS



FUNCTIONAL STRENGTH STATION

9	- 99	к1-	·60 I	HD	1

LENGTH	60 (153 CM)	
WIDTH	54 in (139 cm)	
HEIGHT	105 in (268 cm)	
RECOMMENDED FLOOR SPACE	14' x 14' (4.27m x 4.27m)	
CONSTRUCTION	11-gauge steel, 3"x6" (7.5cm x 15cm) tubing	
FINISH	Electrostatic Powder coating	



**FUNCTIONAL CORE STATION** 9-WR2-60THD

includo

O WILL COTTIND		
LENGTH	69 in (175 cm)	
WIDTH	56 in (144 cm)	
HEIGHT	105 in (268 cm)	
RECOMMENDED FLOOR SPACE	14' x 14' (4.27m x 4.27m)	
CONSTRUCTION	11-gauge steel, 3"x6" (7.5cm x 15cm) tubing	
FINISH	Electrostatic Powder coating	



### PERSONAL TRAINING CENTER

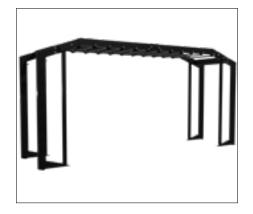
9-PTC-60THD

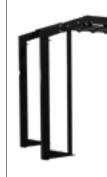
LENGTH	290 in (737 cm)
WIDTH	235 in (598 cm)
HEIGHT	105 in (267 cm)
RECOMMENDED FLOOR SPACE	24' x 26' (7.3 x 7.9 m)
CONSTRUCTION	11-gauge steel, 3"x6" (7.5cm x 15cm) tubing
FINISH	Electrostatic Powder coating





4' COR	E 73-00221-60	4' ADD-0	ON 73-00190
LENGTH	46 in (116 cm)	LENGTH	46 in (116 cm)
WIDTH	48 in (123 cm)	WIDTH	45 in (118 cm)
HEIGHT	105 in (267 cm)	HEIGHT	105 in (267 cm)
CONSTRUCTION	11-gauge steel, 3"x6" (7.5cm x 15cm) tubing	CONSTRUCTION	11-gauge steel, (7.5cm x 15cm)
FINISH	Electrostatic Powder coating	FINISH	Electrostatic Pov





20' BRIDGE 73-00222-60		16' BRIDGE 7	
LENGTH 225 in (572 cm)		LENGTH	177 i
WIDTH	57 in (146 cm)	WIDTH	57 in
HEIGHT	105 in (267 cm)	HEIGHT	105 i
CONSTRUCTION	11-gauge steel, 3"x6" (7.5cm x 15cm) tubing	CONSTRUCTION	11-ga (7.5c
FINISH	Electrostatic Powder coating	FINISH	Elect

#### 90-60

- l, 3"x6" ) tubing
- owder coating



#### E 73-00223-60

- 57 in (146 cm)
- 105 in (267 cm)
- 11-gauge steel, 3"x6" (7.5cm x 15cm) tubing
- Electrostatic Powder coating

### **CUSTOM COLORS**

We know what it takes to build an authentic, meaningful brand experience. Our customization program is the perfect way to leverage your personal brand and make a strong first impression. Get Throwdown Alpha XTC Rigs in a variety of custom color options.





SILVER - 29



KARMINROT -30



**ULTRAMARINE BLUE -73** 

### **ALPHA XTC BRIDGE ATTACHMENT**



**BAG HANGER** SKU: 73-00158-60-KT

WIDE SHELF, 4'

SKU: 52-00124-60-KT

**STORAGE BIN, 4'** 

SKU: 71-00402-60-KT



PULL UP BAR ADD-ON **SKU:** 73-00192-60-KT

**ALPHA XTC POST ATTACHMENTS** 





SKU: 73-00197-60-KT



SKU: 52-00113-60-KT



**STORAGE PIN** SKU: 52-00139-60-KT



**BALANCE BALL** SKU: 73-00191-60-KT

### WEIGHT PLATE **STORAGE HANGER** SKU: 73-00162-60-KT





**BAR STORAGE** SKU: 71-00267-60-KT



**STORAGE BIN, 6'** SKU: 52-00127-60-KT





SKU: 52-00156-60-KT

SKU: 71-00363-60-KT

LOCKING DRAWER, 6'

SKU: 73-00269-60-KT



**PLATE STORAGE**, 4'

SKU: 71-00363-60-KT



**DRAWER TOPPER SHELF, 42"** SKU: 73-00279-60-KT



**SKU:** 71-00227-60-KT

LANDMINE RIG MOUNT



**ROPE HANGER, PTC SKU:** 73-00194-60-KT



LOCKING DRAWER, 42"

**SKU:** 73-00267-60-KT

**DRAWER TOPPER SHELF. 4'** SKU: 73-00280-60-KT



LOCKING DRAWER, 4'

**SKU:** 73-00268-60-KT

**DRAWER TOPPER SHELF. 6'** SKU: 73-00266-60-KT





### **ALPHA XTC POST ATTACHMENT**



**STORAGE PEG** SKU: 71-00357-60-KT



SQUAT STATION SKU: 73-00151-60-KT



**XTC CROSSMEMBER, 6' SKU:** 52-00114-60-KT




**BARBELL STORAGE** SKU: 73-00239-60-KT



**ATTACHMENT POINT** SKU: 72-00108-60-KT



SKU: 71-00308-60-KT



SKU: 71-00367-29-KT

### **XTC STANDARD RIGS**



#### XTC 4X14 STANDARD 9-XTC-414C-60THD

RECOMMENDED FLOOR SPACE	14' X 24' (4.26 )	( 7.32M)
INCLUDES:		
BALL SHELF, 4' X4		STORAGE PIN X4
BAR STORAGE X2		Squat Station, 4' X2
PLATE STORAGE, 4' X2	TAI	rget + DPU Adapter X2
LANDMINE, RIG MOUNT X2	VER	TICAL DUMBBELL RACK X2
ROPE ANCHOR, RIG MOUNT X		WIDE SHELF, 4' X2
STORAGE BIN, 6' X1	XT	C CROSSMEMBER, 6' X1

A	F	
		1
1.		

**XTC 2X4 COMPACT** 9-XTC-204C-60THD RECOMMENDED FLOOR SPACE 14' X 12' (4.5M X 4M)

FLOOR SPACE	14' X 12' (4.5M X 4M)	FLOOR SPACE
	INCLUDES:	
BALL SHELF, 4' X1		BAL
BAR STORAGE X1		BA
PLATE STORAGE, 4' X1		PLATE
SQUAT STATION X1		SQL
WIDE SHELF, 4' X1		WIE

### **COLOR CUSTOMIZATION**

We know what it takes to build an authentic, meaningful brand experience. Our customization program is the perfect way to leverage your personal brand and make a strong first impression. Get Throwdown XTC rigs in a variety of custom color options.



#### XTC 4X24 STANDARD 9-XTC-424C-60THD

RECOMMENDED FLOOR SPACE	14' X 3	34' (4.26 X 10.36M)	
	INCLUDES:		
BALL SHELF, 4' X4		ROPE ANCHOR, RIG MOUNT X2	
BAR STORAGE X2		STORAGE BIN, 6' X2	
DIP BAR X2		STORAGE PIN X8	
LANDMINE, RIG MOUNT X2		SQUAT STATION, 4' X2	
MEGA GRIP PULLUP BAR, 4' X1		TARGET + DPU ADAPTER X2	
MUSCLE UP ATTACHMENT X1		VERTICAL DUMBBELL RACK X2	
NEUTRAL GRIP PULLUP X2		WIDE SHELF, 4' X6	
PLATE STORAGE, 4' X2		XTC CROSSMEMBER, 6' X2	

#### XTC 4X34 STANDARD 9-XTC-434C-60THD

RECOMMENDED FLOOR Space	14' X 4	44' (4.26 X 13.41M)
INCLUDES:		DES:
BALL SHELF, 4' X8		STORAGE PIN X8
BAR STORAGE X4		SQUAT STATION, 4' X4
LANDMINE, RIG MOUNT X4		TARGET + DPU ADAPTER X4
NEUTRAL GRIP PULLUP X1		VERTICAL DUMBBELL RACK X2
PLATE STORAGE, 4' X4		WIDE SHELF, 4' X4
ROCK GRIP PULLUP X1		WIDE SHELF, 6' X3
ROPE ANCHOR, RIG MOUNT X4		XTC CROSSMEMBER, 6' X2
STORAGE BIN, 6' X2		
,,,,,,,		



RECOMMENDED

### **XTC COMPACT RIGS**

	(4 COMPACT -404C-60THD		K8 COMPACT -208C-60THD	
IMENDED Dr space	14' X 14' (4.5M X 4.5M)	RECOMMENDED FLOOR SPACE	18' X 12' (5.5M X 4M)	_
INCLUDES:		INCLUDES:		_
BALL SHELF, 4' X1		TRIANGLE PULL UP BAR X1		_
BAR STORAGE X1		DIP BAR X1		_
PLATE STORAGE, 4' X1		WID	E SHELF, 4' X6	-
SQUAT STATION X1				
WIDE SHELF, 4' X2				



**ULTRAMARINE BLUE -73** 



GALVANIZED -01

### **DUAL POST ATTACHMENTS**

UNIVERSAL CLIP ATTACHMENT


SKU: 72-00108-60-KT

MOUNT: POST

**BAR STORAGE** 

SKU: 71-00267-60-KT

MOUNT: POST



**MOUNT LOCATIONS** 




**NEUTRAL GRIP PULLUP** SKU: 71-00268-60-KT **MOUNT:** DOUBLE PULLUP BAR



TARGET + DPU ADAPTER SKU: 73-00121-29THD-KT **MOUNT:** DOUBLE PULLUP BAR



WIDE SHELF, 6' SKU: 52-00125-60-KT MOUNT: DUAL POST



**STORAGE BIN. 4'** SKU: 71-00402-60-KT MOUNT: DUAL POST



PLATE STORAGE, 6' SKU: 73-00242-60-KT MOUNT: DUAL POST



**DRAWER TOPPER SHELF, 6'** SKU: 73-00266-60-KT MOUNT: DUAL POST



FLYING PULLUP BAR, 4' SKU: 51-00246-60-KT MOUNT: DUAL POST



**SQUAT STATION** SKU: 73-00120-60-KT MOUNT: DUAL POST



**XTC CROSSMEMBER, 6'** SKU: 52-00114-60-KT MOUNT: DUAL POST



BALL SHELF. 4' **SKU:** 71-00271-60-KT MOUNT: DUAL POST



**STORAGE BIN. 6'** SKU: 52-00127-60-KT MOUNT: DUAL POST



LOCKING DRAWER, 4' SKU: 73-00268-60-KT MOUNT: DUAL POST



TRIANGLE PHILLIP RAR 4 SKU: 51-00252-60-KT MOUNT: DUAL POST



**MEGA GRIP PULLUP BAR, 4'** SKU: 51-00293-60-KT MOUNT: MUSCLEUP/POST



**XTC CROSSMEMBER, 4**<sup>3</sup> SKU: 52-00113-60-KT MOUNT: DUAL POST



**KETTLEBELL SHELF. 4'** SKU: 73-00122-60-KT MOUNT: DUAL POST



**STABILITY BALL SHELF. 6'** SKU: 52-00156-60-KT MOUNT: DUAL POST



LOCKING DRAWER, 6' SKU: 73-00269-60-KT MOUNT: DUAL POST



ROCK GRIP PHILLIP SKU: 71-00229-60-KT **MOUNT:** DOUBLE PULLUP BAR



**MEGA GRIP PULLUP BAR, 6** SKU: 51-00314-60-KT MOUNT: MUSCLEUP/POST



WIDE SHELF, 4' SKU: 52-00124-60-KT MOUNT: DUAL POST



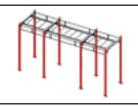
PLATE STORAGE, 4' SKU: 71-00363-60-KT MOUNT: DUAL POST



PLYO SHELF. 6' **SKU:** 73-00128-60-KT MOUNT: DUAL POST



**DRAWER TOPPER SHELF, 4'** SKU: 73-00280-60-KT MOUNT: DUAL POST



SINGLE POST **MOUNT LOCATIONS** 



LANDMINE, RIG MOUNT SKU: 71-00227-60-KT MOUNT: POST



SKU: 71-00308-60-KT

MOUNT: POST



**STORAGE PEG** SKU: 71-00357-60-KT MOUNT: POST



TARGET SKU: 72-00133-29THD-KT MOUNT: POST



**ROPE TRAINING ADAPTER KIT SKU:** 72-00109-60 MOUNT: POST





TARGE SKU: 72-00133-29THD-KT **MOUNT: CROSSMEMBER** 

### SINGLE POST ATTACHMENTS



SKU: 71-00100-60-KT MOUNT: POST



DIP BAF SKU: 71-00101-60-KT MOUNT: POST



**ROPE HANGEF** SKU: 71-00360-60-KT MOUNT: POST



**CROSSMEMBER EXTENSION** SKU: 52-00144-60-KT MOUNT: POST



VERTICAL DUMBBELL RACK SKU: 71-00367-60-KT MOUNT: POST



**MUSCLE UP ATTACHMENT** SKU: 52-00122-60-KT MOUNT: DUAL POST



HEX BARBELL STORAGE KIT SKU: 73-00239-60-KT MOUNT: POST



XTC WEIGHT HORN (LEFT, RIGHT) SKU: 72-00142-XX-KT (LEFT) 72-00143-XX-KT (RIGHT) MOUNT: POST

### **CROSSMEMBER ATTACHMENTS**



STORAGE PIN SKU: 52-00139-60-KT **MOUNT: CROSSMEMBER** 



**BAG HANGER** SKU: 71-00323-60-KT **MOUNT: CROSSMEMBER** 



#### Shown with optional Knux FXD Bench Set (Sku: TD-KNX-FXD-SET ) which includes a set of 1lb, 2lb and 3lb Knux plus the Knux Holder

### **THROWDOWN FXD BENCH**

The FXD Bench is a multi-functional bench with integrated storage. The bench was designed for efficient use with a live or virtual on-screen instructor. It allows most exercises to be accomplished while facing the instructor. The layout of the bench and modular attachment points facilitate quick transitions between exercises.



functional training accessories.

**XTR STANDARD STORAGE** 9-XTR-6061-60





Throwdown XTR Storage is built to be both functional and durable. Simple intricate designs keep the area around

the training center clutter free and safe for all members. Each piece provides a specific storage solution for all of your



9-XTR-6062-60





**XTR SUSPENSION STORAGE** 

9-XTR-6063-60

STORAGE PIN




LENGTH WIDTH

HEIGHT

INTERNAL STORAGE

DIMENSIONS (LxWxD)

**BENCH WEIGHT** 



LB ACCESSORY KIT:

44.1 IN (112 CM)

16.5 IN (42 CM)

16.9 IN (42.9 CM)

5.25 x 23 x 11.5 IN

(13.3 x 58.4 x 29.2 CM)

138 LB (62.8 KG)

Black

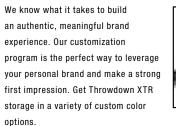
Black

Foam Cushion

(2) 5 LB Dumbbells, (2) 10 LB Dumbbells, (2) 15 LB Dumbbells (2) 20 LB Dumbbells, (1) 15 LB Kettlebell, (1) 30 LB Kettlebell, (1) 15 LB Slam Ball, (2) Level 1 Sleeved Resistance Tubes (2) Level 2 Sleeved Resistance Tubes, (2) Level 3 Sleeved Resistance Tubes. (2) Resistance Tube Handle Attachments, (2) Resistance Tube Ankle Attachments

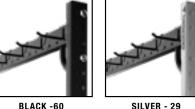
### **COLOR CUSTOMIZATION**

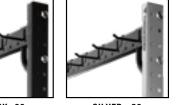
**XTC CROSSMEMBER**, 6<sup>3</sup>



BLACK -60

WIDE SHELF. 6'





KARMINROT - 30



GALVANIZED -01

**ULTRAMARINE BLUE -73** 

2023 | CORE HEALTH & FITNESS



(2) 4 KG Dumbbells, (2) 6 KG Dumbbells, (2) 8 KG Dumbbells (2) 10 KG Dumbbells, (1) 8 KG Kettlebell, (1) 14 KG Kettlebell, (1) 8 KG Slam Ball, (2) Level 1 Sleeved Resistance Tubes (2) Level 2 Sleeved Resistance Tubes, (2) Level 3 Sleeved Resistance Tubes. (2) Resistance Tube Handle Attachments, (2) Resistance Tube Ankle Attachments

## FHREWDEWN PUSHING BOUNDARIES

## **IMPACT SPORTS**



### SINGLE STATION **TRAINING TREE**

### FREESTANDING **BAG RACK**



Throwdown's SSTT is a space efficient solution to offer impact fitness in any facility. This floor mounted bag rack can be used as a single unit in an open gym layout or as a series in a row to create the perfect group exercise experience. The Throwdown SSTT bag racks blend the best of impact sports and functional training that helps members meet their goals.



Designed for personal and small group training with an impact fitness focus, Throwdown FBR blend the best of impact sports and functional training and helps members meet their goals. Our innovative FBR system is engineered to expand with your growing business needs and provides ample spacing between bags to accommodate multiple members at a time.



**ALPHA BAG RACK** 



Designed for a class-focused environment with the goal to increase speed, endurance, and explosiveness in impact fitness specifically, the Throwdown ABR blend the best of impact sports and functional training that helps members meet their goals.

\*OPTIONAL LAYOUT EXAMPLE

### **THROWDOWN SSTT**

Throwdown's Single Station Training Tree is a space efficient solution to offer impact fitness in any facility. This floor mounted bag rack can be used as a single unit in an open gym layout or as a series in a row to create the perfect group exercise experience. The Throwdown SSTT bag racks blend the best of impact sports and functional training that helps members meet their goals.



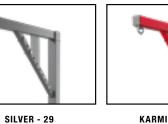
### **OPTIONAL ATTACHMENTS**



### **COLOR CUSTOMIZATION**









KARMINROT -30 ULTRAMARINE BLUE -73











FBR 12X24 9-FBR-1224-60		FBR 24X24
LENGTH	297.9" (756.7CM)	LENGTH
WIDTH 153.95" (391CM)		WIDTH
HEIGHT	102" (259CM)	HEIGHT
$(17' \times 29' / 52 \times 88M)$		RECOMMENDED FLOOR SPACE
BAG SPACING 4.5' (137 CM) BAG SPACI		BAG SPACING
CONSTRUCTION 7-gauge steel, 4"x4" (10cm x CONSTRUCT 10cm) tubing		CONSTRUCTION
FINISH Electrostatic Powder coating		FINISH

### **THROWDOWN FBR**<sup>™</sup>

Designed for personal and small group training with an impact fitness focus, Throwdown Freestanding Bag Racks blend the best of impact sports and functional training and helps members meet their goals. Our innovative FBR system is engineered to expand with your growing business needs and provides ample spacing between bags to accommodate multiple members at a time.



SKU: 71-00143-60

MOUNT: CROSSMEMBER



### FBR 6x12 9-FBR-0612-60

LENGTH	153.95" (391 CM)
WIDTH	81.95" (208 CM)
HEIGHT	102" (259 CM)
RECOMMENDED FLOOR SPACE	11' x 17' (3.35 M X 5.18 M)
BAG SPACING	4.5' (137 CM)
CONSTRUCTION	7-gauge steel, 4"x4" (10cm x 10cm) tubing
FINISH	Electrostatic Powder coating



FBR 6X24 9-FBR-0624-60	
LENGTH	297.9" (756.7 CM)
WIDTH	81.95" (208 CM)
HEIGHT	102" (259 CM)
RECOMMENDED FLOOR SPACE	11' x 29' (3.35 x 8.8 M)
BAG SPACING	4.5' (137 CM)
CONSTRUCTION	7-gauge steel, 4"x4" (10cm x 10cm) tubing
FINISH	Electrostatic Powder coating



FBR 12X12 9-FBR-1212-60	
LENGTH	153.95" (391CM)
WIDTH	153.95" (391CM)
HEIGHT	102" (259 CM)
RECOMMENDED FLOOR SPACE	17'X 17' (5.2 X 5.2 M)
BAG SPACING	4.5' (137 CM)
CONSTRUCTION	7-gauge steel, 4"x4" (10cm x 10cm) tubing
FINISH Electrostatic Powder coating	

We know what it takes to build an authentic, meaningful brand experience. Our customization program is the perfect way to leverage your personal brand and make a strong first impression. Get Throwdown Freestanding Bag Racks in a variety of custom color options.





### 2023 | CORE HEALTH & FITNESS



#### 4 9-FBR-2424-60

297.9" (756.7 CM)

- 297.9" (756.7 CM)
- 102" (259 CM)

29' X 29' (8.8 X 8.8 M)

4.5' (137 CM)

7-gauge steel, 4"x4" (10cm x 10cm) tubing

Electrostatic Powder coating

### **OPTIONAL ATTACHMENTS**



PULL UP SKU: 71-00377-60 **MOUNT:** CROSSMEMBER



ADD-ON BEAM SKU: 73-00130-60 **MOUNT:** CROSSMEMBER

### **COLOR CUSTOMIZATION**



**KARMINROT -30** 



**ULTRAMARINE BLUE -73** 



### **THROWDOWN ABR**<sup>™</sup>

Designed for a class-focused environment with the goal to increase speed, endurance, and explosiveness in impact fitness specifically, the Throwdown Alpha Bag Racks blend the best of impact sports and functional training that helps members meet their goals.



#### 9X18 ABR 8-BAG 9-ABR-1808-60

LENGTH	226" (574 CM)
WIDTH	118" (300 CM)
HEIGHT	107" (271 CM)
RECOMMENDED FLOOR SPACE	19' x 28' (5.8 x 8.5 M)
BAG SPACING	4.5' (137 CM)
BAG POSITIONS	8
CONSTRUCTION	7-gauge steel, 4"x 4" (10cm x 10cm) tubing
FINISH	Electrostatic Powder Coating



#### 9X18 ABR 12-BAG 9-ABR-1812-60

LENGTH	267" (680 CM)
WIDTH	118" (300 CM)
HEIGHT	107" (271 CM)
RECOMMENDED FLOOR SPACE	19' x 32' (5.8 x 9.8 M)
BAG SPACING	4.5' (137 CM)
BAG POSITIONS	12
CONSTRUCTION	7-gauge steel, 4"x 4" (10cm x 10cm) tubing
FINISH	Electrostatic Powder Coating



### 9X18 ABR 16-BAG 9-ABR-1816-60

3710 ADIT 10-DAG 3-ADIT-1010-00				
LENGTH	267" (680 CM)			
WIDTH	152" (386 CM)			
HEIGHT	107" (271 CM)			
RECOMMENDED FLOOR SPACE	22' x 32' (6.7 x 9.8 M)			
BAG SPACING	4.5' (137 CM)			
BAG POSITIONS	16			
CONSTRUCTION	7-gauge steel, 4"x 4" (10cm x 10cm) tubing			
FINISH	Electrostatic Powder Coating			



#### 9X36 ABR 16-BAG 9-ABR-3616-60 LENGTH 441" (1122 CM) 118" (300 CM) WIDTH HEIGHT 107" (271 CM) RECOMMENDED 19' x 46' (5.8 x 14 M) FLOOR SPACE BAG SPACING 4.5' (137 CM) BAG POSITIONS 16 7-gauge steel, 4"x 4" (10cm x CONSTRUCTION 10cm) tubing FINISH Electrostatic Powder Coating





LENGTH

WIDTH

HEIGHT

RECOMMENDED

FLOOR SPACE

BAG SPACING



9X36 ABR 24-BAG 9-ABR-3624-60			
LENGTH	484" (1228 CM)		
WIDTH	152" (386 CM)		
HEIGHT	107" (271 CM)		
RECOMMENDED FLOOR SPACE	22' x 50' (6.7 x 15.2 M)		
BAG SPACING	4.5' (137 CM)		
BAG POSITIONS	24		
CONSTRUCTION	7-gauge steel, 4"x 4" (10cm x 10cm) tubing		
FINISH	Electrostatic Powder Coating		

#### 9X36 ABR 28-BAG 9-ABR-3628-60

LENGTH
WIDTH
HEIGHT
RECOMMENDED FLOOR SPACE
BAG SPACING
BAG POSITIONS
CONSTRUCTION
FINISH

### **COLOR CUSTOMIZATION**

We know what it takes to build an authentic, meaningful brand experience. Our customization program is the perfect way to leverage your personal brand and make a strong first impression. Get Throwdown Alpha Bag Racks in a variety of custom color options.





### 9X36 ABR 20-BAG 9-ABR-3620-60

484" (1228 CM)
118" (300 CM)
107" (271 CM)
19' x 50' (5.8 x 15.2 M)
4.5' (137 CM)
20
7-gauge steel, 4"x 4" (10cm x 10cm) tubing
Electrostatic Powder Coating



### 9X18 ABR 20-BAG 9-ABR-1820-60

LENGTH	267" (680 CM)
WIDTH	152" (386 CM)
HEIGHT	107" (271 CM)
RECOMMENDED FLOOR SPACE	22' x 32' (6.7 x 9.8 M)
BAG SPACING	4.5' (137 CM)
BAG POSITIONS	20
CONSTRUCTION	7-gauge steel, 4"x 4" (10cm x 10cm) tubing
FINISH	Electrostatic Powder Coating



AG 9-ABR-3628-60	9X36 ABR 36-BAG 9-ABR-3636-60		
484" (1228 CM)	LENGTH	484" (1228 CM)	
152" (386 CM)	WIDTH	152" (386 CM)	
107" (271 CM)	HEIGHT	107" (271 CM)	
22' x 50' (6.7 x 15.2 M)	RECOMMENDED FLOOR SPACE	22' x 50' (6.7 x 15.2 M)	
4.5' (137 CM)	BAG SPACING	4.5' (137 CM)	
28	BAG POSITIONS	36	
7-gauge steel, 4"x 4" (10cm x 10cm) tubing	CONSTRUCTION	7-gauge steel, 4"x 4" (10cm x 10cm) tubing	
Electrostatic Powder Coating	FINISH	Electrostatic Powder Coating	



KARMINROT -30



**ULTRAMARINE BLUE -73** 



## FIT ACCESSORIES







### BALLS From stab

PRODUCT LINE

From stability balls to slam balls, we have the products needed to round out your XTC Rig in whatever configuration you're creating.

SCAN THE QR OR VISIT COREHANDF.COM/THROWDOWN TO VIEW OUR ENTIRE PRODUCT LINE

### BAGS

Throwdown Bags are constructed of T-Flex Tarpoline shells with industrial fiber fill and feature nylon, adjustable, webbed hanging straps. Hardware kits are included with each bag and are made from custom premium wear resistant steel. No matter your set up, we have the bag for you.

SCAN THE QR OR VISIT CO PRODUCT LINE

### WEIGHTS, PLATES, BARS

Throwdown FIT Accessories offers an exceptional value free weight solution to your functional training space

SCAN THE QR OR VISIT COREHANDF.COM/THROWDOWN TO VIEW OUR ENTIRE PRODUCT LINE

### RACKS

Rounding out our FIT offering is the Bumper Plate Storage Cart. This durable pieces offer efficient and portable design that will save space in your facility.

SCAN THE QR OR VISIT CO PRODUCT LINE

25LB

### ACCESSORIES

With over 25 product offerings the Throwdown FIT Accessories product line offers the equipment you need in a single buying experience. Including foam rollers, jump and speed ropes, plyo boxes, resistance bands, battle ropes and anchors, FIT dummies and more.



SCAN THE QR OR VISIT COREHANDF.COM/THROWDOWN TO VIEW OUR ENTIRE

SCAN THE QR OR VISIT COREHANDF.COM/THROWDOWN TO VIEW OUR ENTIRE

SCAN THE QR OR VISIT COREHANDF.COM/THROWDOWN TO VIEW OUR ENTIRE



### **MINI RESISTANCE BANDS**

- Each band varies in color, thickness & tension for specialized training. - 2" wide x 12" diameter, made of latex - Sold in sets of 5 SKU: Assorted Set - One Each (TD-MRB-SET) SKU: Level 1 - Yellow (TD-MRB-L1-SET) SKU: Level 2 - Green (TD-MRB-L2-SET) SKU: Level 3 - Blue (TD-MRB-L3-SET) SKU: Level 4 - Black (TD-MRB-L4-SET) SKU: Level 5 - Red (TD-MRB-L5-SET)



- Firm foam boxes are stackable, providing seven jump heights (6", 12", 18", 24", 30", 36" and 42".) - Three individual boxes measuring 6", 12" and 24" - Durable vinyl cover with a wide 30"x36" base - Boxes attach with Velcro connections - Black/Color coded height designation - Sold in sets SKU: TD-PB-SET-C



#### **DYNAMIC RESISTANCE BANDS**

- Made of latex, each band varies in color, width, thickness and tension for specialized training - Sold individually SKU: Level 1 - 1/2" Red (TD-RB-L1) SKU: Level 2 - 3/4" Black (TD-RB-L2) SKU: Level 3 - 1 1/4" Purple (TD-RB-L3) SKU: Level 4 - 1 3/4" Green (TD-RB-L4) SKU: Level 5 - 2 1/2" Blue (TD-RB-L5) SKU: Level 6 - 3 1/4" Orange (TD-RB-L6)



#### **AGILITY CONES**

- Improve speed, agility, balance and coordination - 5" x 1.25" -Light Grey - Sold in sets of 10 SKU: TD-AC



- Stackable & Lightweight








#### **EXERCISE MATS**

- Closed cell foam is light and resilient - Includes eyelets for hanging storage - Provides a base for comfortable floor exercises and stretching - Black - Sold individually SKU: 21" x 48" (TD-EXM-48) SKU: 21" x 66" (TD-EXM-66)




PREMIUM ABDOMINAL WHEELS

- Simple, yet effective training tool that targets the abs, shoulders and back - Smooth, 8" rubber wheel with ball bearings - Padded handles - 8" x 8" x 11" - Grey/Black - Sold individually SKU: TD-ABW



#### **AGILITY LADDERS**

- Premium black recycled rubber - Improve speed, agility, balance and coordination - 16' x 15" -Black/Grey - Sold individually SKU: TD-AGL



#### **3-N-1 POWER PLYOS**

- Sturdy foam core provides the perfect jump platform - Durable vinyl cover - Provides 20", 24" and 30" jump heights - Black/Color coded height designation - Sold individually SKU: TD-PB-3N1-C



FOAM ROLLERS

- High density foam

- Therapeutic benefits

- Roller maintains its form and feel

- Two sizes available: 18" and 36" long

- Black

- Sold individually

SKU: 18" (TD-FMR-18)

SKU: 36" (TD-FMR-36)

**AGILITY DOTS** 

- Soft, flexible, plastic non-slide markers

- 7" diameter

- Black/Grey

- Sold in sets of 12

SKU: TD-DOT-SET

#### **FLOOR SLIDERS**

- Efficient design invites multiple bodyweight exercises with maximum range of motion - For carpet and turf - Black - Sold in pairs SKU: TD-FLS



JUMP ROPES

- Rubber rope for speed - Ergonomically designed handle with internal ball-bearing eliminates rope curling - Three, color coded lengths - Sold individually SKU: 8' Yellow - (TD-JR-8) SKU: 9' Neon Green - (TD-JR-9) SKU: 10' Blue - (TD-JR-10)



**SPEED ROPES** 

- Adjustable, black coated wire rope - Polymer handles with precision ball bearings - Sold individually SKU: TD-SR





#### HIIT INTERVAL WHITE BOARD MAGNETS

- White dry erase magnets provide a simple way to set up your station workouts -Mountable to all steel surfaces - 4" x 6" - White - Sold in sets of 20 SKU: 91-00202

**THROWDOWN / SECTION 3** 

2023 | CORE HEALTH & FITNESS

### **POWER PLYO SETS**



### **SLEEVED RESISTANCE TUBING**

- Padded, textured handles for a firm, comfortable grip - Five tensions - Grey/Color coded - Sold individually SKU: Level 1 Orange (TD-ST-L1) SKU: Level 2 Black (TD-ST-L2) SKU: Level 3 Purple (TD-ST-L3) SKU: Level 4 Green (TD-ST-L4) SKU: Level 5 Blue (TD-ST-L5)



#### **ADJUSTABLE SPEED HURDLES**

- Made of durable PVC - 2 height adjustments, 7" & 12" - Bright green - Sold in sets of 5 SKU: TD-ASH





### **PORTABLE LEGEND LANDMINES**

- Steel construction - Conveniently secured using two bumper plates - Compatible with most barbells - Black - Sold individually SKU: TD-PLM

### STATIONARY LEGEND LANDMINES

- Sturdy steel construction to build core strength - Bolts to any floor for worry-free stability - Compatible with most barbells -Black - Sold individually SKU: 72-00114-60



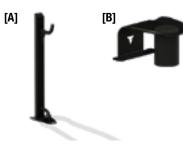
#### **FACILITY SERIES GROUND-N-POUND DUMMIES**

- Industrial grade construction with fiber fill - Webbing overlays reinforced structural seams - Used for a variety of striking & grappling drills - 5.6" tall / 90 LB. - Black - Sold individually SKU: TD-GDM-90



#### FIT DUMMIES

- Industrial grade construction with fiber fill - Practice and perfect a variety of lifts, carries, throws and ground techniques - Angled design and filling mimics a real body - Two sizes - Black - Sold individually SKU: 60 LB (TD-DMY-60-TD) SKU: 75 LB (TD-DMY-75-TD)



#### **ROPE ANCHORS**

- Instrumental partner component for every battle rope - Steel Construction - Mounts to floor - Black - Sold individually SKU: [A] Standing Rope Anchor w/ Storage (52-00118-60) SKU: [B] Floor Mount Rope Anchor (TD-FRPA)



#### **BALANCE TRAINER**

- Non-skid, rubber platform - Durable, ribbed half-ball fills with air, facilitating multiple training routines - 25.5" Diameter - Air pump included - Grey/Black - Sold individually SKU: TD-BTP

**SLAM BALLS (KG)** 

- Sturdy foam core provides the perfect jump -

Rubberized shell provides a non-slip grip

- 4 - 12 KGs. (9" diameter), 15 KG. (11" diameter)

- Available in both pounds & kilograms

- Black/White

- Sold individually

SKUS:

+4 KG - (TD-SLB-4KG) + 10 KG - (TD-SLB-10KG)

+ 5 KG - (TD-SLB-5KG) + 12 KG - (TD-SLB-12KG)

+ 8 KG - (TD-SLB-8KG) + 15 KG - (TD-SLB-15KG)



- Functional 14" diameter - Reinforced shell and soft fill material provide a balanced shape - Available in pounds - Black/Grey - Sold individually SKUS: 5 LB (TD-MB-5) 15 LB (TD-MB-15) 8 LB (TD-MB-8) 20 LB (TD-MB-20) 10 LB (TD-MB-10)



- T-Flex Tarpoline shell with industrial fiber fill - Nylon, adjustable, webbed hanging straps - Heavy bag hardware kit is included with each bag, made from custom premium wear resistant steel. - 16" x 48" / 100 LB.



- T-Flex Tarpoline shell with industrial fiber fill - Nylon, adjustable, webbed hanging straps - Heavy bag hardware kit included, made from custom premium wear resistant steel. - 30" x 16" / 70 LB. -Black - Sold individually SKU: TD-UB



#### **BATTLE ROPES**

- Heavy-duty, woven rope - Secured hand grips on both ends - Available in 20' & 30' Length - Black - Sold individually SKU: 1.5" x 20' (TD-BTR-20-1.5) SKU: 1.5" x 30' (TD-BTR-1.5) SKU: 2" x 30' (TD-BTR-2)



#### **OLYMPIC RINGS**

- Specifically designed for suspension training - Complete with nylon straps - Great for both beginner to expert users - Wood ring offers a firm, comfortable grip - Sold in pairs SKU: TD-OR



SUPER SLEDS

- Sturdy, steel construction - Multi-directional design for partner training - Multiple grip options - Collapsible - Silver/Black - Sold individually SKU: 71-00432

**SUSPENSION TRAINERS** 

- Versatile training kit uses gravity to build muscle,

balance and endurance

- Includes nylon webbed straps, door anchor and

carrying bag

-Black/Grey

- Sold individually

SKU: TD-SST



#### **SLED / CLIMBING ROPES**

- Heavy-duty, woven rope - Secured hand grips on both ends - 15' & 20' full length ropes - Available in 1.5" diameter - Black - Sold individually SKU: 1.5" x 15' (TD-CLR-1.5) SKU: 1.5" x 20' (TD-SLR-1.5)



- Made of anti-burst vinyl - Develop abdominal strength and balance - Ships deflated (pump not included) - Two sizes: 55cm and 65cm - Grey - Sold individually SKU: 55 cm (TD-STB-55)



#### **STABILITY BALL**

SKU: 65 cm (TD-STB-65)

2023 | CORE HEALTH & FITNESS

**TEARDROP BAGS** 

- T-Flex Tarmpoline shell with industrial fiber fill

- Nylon, adjustable, webbed hanging straps

- Heavy bag hardware kit included, made from

custom premium wear resistant steel.

- 14" x 35" / 75 LB.

-Black

- Sold individually

SKU: TD-TDB

#### **MEDICINE BALLS**

25 LB (TD-MB-25)



### 4' HEAVY BAGS

-Black - Sold individually SKU: TD-HB-4

### **UPPERCUT BAGS**



#### **SLAM BALLS (LB)**

- Rubberized shell provides a non-slip grip - 9" diameter and 11" diameter - Available in both pounds & kilograms - Black/Grey - Sold individually SKUS:

5 LB(TD-SLB-5) 10 LB(TD-SLB-10) 15 LB(TD-SLB-15) 20 LB(TD-SLB-20) 25 LB (TD-SLB-25) 30 LB (TD-SLB-30) 35 LB (TD-SLB-35) 40 LB (TD-SLB-40) 45 LB (TD-SLB-45) 50 LB (TD-SLB-50)



#### 6' HEAVY BAGS

- T-Flex Tarpoline shell with industrial fiber fill - Nylon, adjustable, webbed hanging straps - Heavy bag hardware kit is included with each bag, made from custom premium wear resistant

steel. - 14" x 72" / 120 LB. Filled -Black - Sold individually SKU: TD-HB-6



### WRECKING BALL BAGS

- T-Flex Tarpoline shell with industrial fiber fill - Nylon, adjustable, webbed hanging straps - Heavy bag hardware kit included, made from custom premium wear resistant steel. - Tactical strap included - 22" x 24" / 100 LB. -Black Sold individually SKU: TD-WB



### HIIT HEX DUMBBELLS (KG)

- Rubber-encased heads minimize noise and floor damage - Custom designed and manufactured chrome wear-resistant handles - Available in both pounds & kilograms - Black/White - Sold individually
- 2 KG (TD-HDB-2KG) 3 KG (TD-HDB-3KG) 4 KG (TD-HDB-4KG) 5 KG (TD-HDB-5KG) 6 KG (TD-HDB-6KG) 7 KG (TD-HDB-7KG) 8 KG (TD-HDB-8KG) 9 KG (TD-HDB-9KG)



#### **HIIT HEX DUMBBELLS (LB)**

- Made of latex, each bar	nd varies in color, width,				
- Rubber-encased heads	minimize noise and floor				
dam	age				
- Custom designed and manufactured chrome					
wear-resista	ant handles				
<ul> <li>Available in both p</li> </ul>	oounds & kilograms				
- Black					
- Sold individually					
SKI	JS:				
5 LB (TD-HDB-5)	55 LB (TD-HDB-55)				
8 LB (TD-HDB-8)	60 LB (TD-HDB-60)				
10 LB (TD-HDB-10)	65 LB (TD-HDB-65)				
15 LB (TD-HDB-15) 70 LB (TD-HDB-70)					
20 LB (TD-HDB-20)	75 LB (TD-HDB-75)				

80 LB (TD-HDB-80) 85 LB (TD-HDB-85) 90 LB (TD-HDB-90) 95 LB (TD-HDB-95) 100 LB (TD-HDB-100)

25 LB (TD-HDB-25) 30 LB (TD-HDB-30) 35 LB (TD-HDB-35) 40 LB (TD-HDB-40) 45 LB (TD-HDB-45) 50 LB (TD-HDB-50)

#### **COMPETITION KETTLE BELLS**

- Balanced, single-piece casting - Flat, wobble-free base - Available in kilograms - Sold individually

SKUS:

8 KG Pink (TD-CKB-8KG) 32 KG Red (TD-CKB-32KG) 12KG L.Blue (TD-CKB-12KG) 36 KG Grav (TD-CKB-36KG) 16 KG Yellow (TD-CKB-16KG) 40 KG White (TD-CKB-40KG) 20 KG Purple (TD-CKB-20KG) 44 KG D. Blue (TD-CKB-44KG) 24 KG Green (TD-CKB-24KG) 48 KG Gold (TD-CKB-48KG) 28 KG Orange (TD-CKB-28KG)



#### FIT BUMPER PLATES (LB)

- Made of rubber, minimizing gym noise - Durable stainless-steel insert - Available in pounds only - Color coded - Sold individually SKU: 10 LB Green (FIT-BMPPLT-10LB-GRN) SKU: 25 LB Yellow (FIT-BMPPLT-25LB-YLW) SKU: 35 LB Blue (FIT-BMPPLT-35LB-BLU) SKU: 45 LB Red (FIT-BMPPLT-45LB-RED)



#### LIGHT NEO DUMBBELLS

- PVC-encased, minimizing noise - Available in pounds - Black/Grey - Sold individually SKU: 1 LB (TD-LDB-1) SKU: 2 LB (TD-LDB-2) SKU: 3 LB (TD-LDB-3)



#### FIT BUMPER PLATES (KG)

- Made of rubber, minimizing gym noise - Durable stainless-steel insert - Black/White - Sold individually SKU: 5 KG (TD-BP-5KG) SKU: 10 KG (TD-BP-10KG) SKU: 15 KG (TD-BP-15KG) SKU: 20 KG (TD-BP-20KG)



#### FIT BUMPER PLATES (LB)

- Made of rubber, minimizing gym noise - Durable stainless-steel insert - Color coded - Sold individually SKU: 10 LB Green (TD-BP-10) SKU: 25 LB Yellow (TD-BP-25) SKU: 35 LB Blue (TD-BP-35) SKU: 45 LB Red (TD-BP-45)



#### **OLYMPIC BARS**

- 15 KG - 25 mm diameter - 20KG - 28 mm diameter - Standard Olympic Knurl marks - Two weights - Black zinc bar w/ hard chrome bar ends - Sold individually SKU: 15KG (TD-OB-15KG) SKU: 20KG (TD-OB-20KG)



- Single motion locking mechanism - Lightweight and easy to maneuver - Black - Sold in pairs SKU: FIT-OLYCOL-OS-BK



#### **KNUX**

- Front center weight designed to mimic the weight of boxing gloves -Ergonomically molded to fit users' hand resulting in a comfortable and secure grip. SKU: 1 LB (TD-KNX-1) SKU: 2 LB (TD-KNX-2) SKU: 3 LB (TD-KNX-3) SKU: 5 LB (TD-KNX-5) SKU: 8 LB (TD-KNX-8)



#### SUPER SAND BAGS

- Hook & loop closure prevents sand leakage - Tough, nylon construction - Six sizes available - One internal bag included -Black - Sold individually SKU: 25-75 LB Unfilled (TD-SB-SM) SKU: 80-120 LB Unfilled (TD-SB-LG)



#### **BUMPER PLATE STORAGE CART**

- Sturdy, steel construction minimizes vibration and noise Stores Bumper Plates & Bars - Efficient, portable design

- Silver - Sold individually SKU: TD-BPC



- SKUS:
- 10 KG (TD-HDB-10KG) 12.5 KG (TD-HDB-12.5KG) 15 KG (TD-HDB-15KG) 17.5 KG (TD-HDB-17.5KG) 20 KG (TD-HDB-20KG) 22.5 KG (TD-HDB-22.5KG) 25 KG (TD-HDB-25KG)

30 KG (TD-HDB-30KG)

**FITNESS KETTLE BELLS** 

- Powder-coated, balanced, single-piece casting - Flat, wobble-free base - Available in pounds - Black/Grey - Sold individually SKUS: 5 LB (TD-FKB-5)

8 LB (TD-FKB-8) 10 LB (TD-FKB-10) 15 LB (TD-FKB-15) 20 LB (TD-FKB-20) 25 LB (TD-FKB-25) 30 LB (TD-FKB-30)

35 LB (TD-FKB-35) 40 LB (TD-FKB-40) 45 LB (TD-FKB-45) 50 LB (TD-FKB-50) 60 LB (TD-FKB-60) 80 LB (TD-FKB-80) 100 LB (TD-FKB-100)

## **FREE WEIGHTS**


THROWDOWN PUSHING BOUNDA

Throwdown offers a wide variety of products to ensure you have everything you need to fully outfit your free weight area. Every product meets our high-quality standard and is made with premium hard-wearing materials.

Throwdown Free Weights pair perfectly with Nautilus Strength products allowing you to get everything in one place. You can even find free weight sets crafted specifically for popular Nautilus Benches & Racks, Leverage and Plate Loaded products.



### **URETHANE DUMBBELLS, EZ CURL AND STRAIGHT BARBELLS**



With solid steel heads, premium hard-wearing urethane coating, stainless steel ring at joint and stainless steel grips Throwdown's dumbbells are built to withstand the toughest workouts.

Throwdown's Urethane Bumper Plates are produced with precision casting, large hard chrome plated hubs, coatings and beveled edges for easy pickup.

**PLATES** 




### **URETHANE BUMPER**




premium hard-wearing urethane

### **URETHANE OLYMPIC PLATES**



Throwdown's Urethane Olympic Plates feature a solid stainless steel insert, precision casting and a premium hard-wearing urethane coating.



#### ٠ Head Diameter (5-15 lb are 126mm, 20-30 lb are 155mm, 35-125 lb are 205mm)

URETHANE DUMBBELLS - SINGLE LB

105 lb

110 lb

115 lb

120 lb

125 lb

UDC2-105LB-60THD

UDC2-110LB-60THD

UDC2-115LB-60THD

UDC2-120LB-60THD

UDC2-125LB-60THD

45

•

٠

٠

60

URETHANE DUMBBELL - SETS LB						
5 - 25 lb Set	WT	5 lb	10 lb	15 lb	20 lb	25 lb
9-SMLB-60THD	QTY	1 pair	1 pair	1 pair	1 pair	1 pair
30 - 50 lb Set	WT	30 lb	35 lb	40 lb	45 lb	50 lb
9-MDLB-60THD	QTY	1 pair	1 pair	1 pair	1 pair	1 pair
55 - 75 lb Set	WT	55 lb	60 lb	65 lb	70 lb	75 lb
9-LGLB-60THD	QTY	1 pair	1 pair	1 pair	1 pair	1 pair
80 - 100 lb Set	WT	80 lb	85 lb	90 lb	95 lb	100 lb
9-XLLB-60THD	QTY	1 pair	1 pair	1 pair	1 pair	1 pair
7.5 - 27.5 lb Set	WT	7.5 lb	12.5 lb	17.5 lb	22.5 lb	27.5 lb
9-S2LB-60THD	QTY	1 pair	1 pair	1 pair	1 pair	1 pair
32.5 - 52.5 lb Set	WT	32.5 lb	37.5 lb	42.5 lb	47.5 lb	52.5 lb
9-M2LB-60THD	QTY	1 pair	1 pair	1 pair	1 pair	1 pair
5 - 100 lb Club Set (4 Sets)		9-UD	C2-CLUBLB-60	)THD		

60

40

URETHANE DUMBBELL - SETS KG						
2.5 - 12.5 KG Set	WT	2.5 KG	5 KG	7.5 KG	10 KG	12.5 KG
9-SMKG-60THD	QTY	1 pair	1 pair	1 pair	1 pair	1 pair
15 - 25 KG Set	WT	15 KG	17.5 KG	20 KG	22.4 KG	25 KG
9-MDKG-60THD	QTY	1 pair	1 pair	1 pair	1 pair	1 pair
27.5 - 37.5 Set	WT	27.5 KG	30 KG	32.5 KG	35 KG	37.5 KG
9-LGKG-60THD	QTY	1 pair	1 pair	1 pair	1 pair	1 pair
40 - 50 KG Set	WT	40 KG	42.5 KG	45 KG	47.5	50 KG
9-XLKG-60THD	QTY	1 pair	1 pair	1 pair	1 pair	1 pair
1 - 5 KG Set	WΤ	1 KG	2 KG	3 KG	4 KG	5 KG
9-S2KG-60THD	QTY	1 pair	1 pair	1 pair	1 pair	1 pair
6 - 10 KG Set	WT	6 KG	7 KG	8 KG	9 KG	10 KG
9-M2KG-60THD	QTY	1 pair	1 pair	1 pair	1 pair	1 pair
2.5 - 50KG Club Set (4 Sets)				9-UD	C2-CLUBKG-6	DTHD

URETHANE DUMBBELLS - SINGLE KG					
UDC2-52.5KG-60THD	WT	52.5 KG			
UDC2-55KG-60THD	WT	55 KG			
UDC2-57.5KG-60THD	WT	57.5 KG			
UDC2-60KG-60THD	WT	60 KG			
UDC2-62.5KG-60THD	WT	62.5 KG			
UDC2-65KG-60THD	WT	65 KG			
UDC2-67.5KG-60THD	WT	67.5 KG			
UDC2-70KG-60THD	WT	70 KG			
UDC2-72.5KG-60THD	WT	72.5 KG			
UDC2-75KG-60THD	WT	75 KG			

l	JRETHA	NE OLYMP	IC PLATE -	SETS LB	
Benches & Racks Set	WT	2.5 lb	5 lb	10 lb	25 lb
9-UPR2-BRCLB-60THD	QTY	2 each	2 each	4 each	4 each
Leverage Set	WT	10 lb	25 lb	45 lb	
9-UPR2-LVRLB-60THD	QTY	2 each	4 each	4 each	
Weight Tree Add-on Set	WT	2.5 lb	5 lb	35 lb	
9-UPR2-SMLB-60THD	QTY	2 each	2 each	2 each	
4-Sided Weight Tree Set	WT	2.5 lb	5 lb	10 lb	25 lb
9-UPR2-4WTLB-60THD	QTY	4 each	4 each	4 each	4 each

		URETHA	NE OLYMPI	C PLATE - S	ETS			
200 KG Set	WT	1.25 KG	2.5 KG	5 KG	10 KG	15 KG	20 KG	25 KG
9-UPR2-200KG-60THD	QTY	8 each	4 each	4 each	4 each	2 each	2 each	2 each
100KG Add-on Set	WT	2.5 KG	10 KG	15 KG	20 KG			
9-UPR2-SMKTKG-60THD	QTY	4 each	2 each	2 each	2 each			
200KG Add-on Set	WT	2.5 KG	15 KG	20 KG	25 KG			
9-UPR2-MDKTKG-60THD	QTY	4 each	4 each	4 each	2 each			
300KG Add-on Set	WT	5 KG	15 KG	20 KG	25 KG			
9-UPR2-LGKTKG-60THD	QTY	4 each	4 each	6 each	4 each			
300KG Set	WT	1.25 KG	2.5 KG	5 KG	10 KG	15 KG	20 KG	25 KG
9-UPR2-300KG-60THD	QTY	8 each	8 each	4 each	6 each	4 each	4 each	2 each
400KG Set	WT	1.25 KG	2.5 KG	5 KG	10 KG	15 KG	20 KG	25 KG
9-UPR2-400KG-60THD	QTY	8 each	8 each	4 each	4 each	6 each	6 each	4 each
1000KG Set	WT	1.25 KG	2.5 KG	5 KG	10 KG	15 KG	20 KG	25 KG
9-UPR2-1000KG-60THD	QTY	16 each	16 each	16 each	10 each	10 each	16 each	10 each

### **URETHANE OLYMPIC PLATES**

- Solid stainless steel insert •
- Precision casting
- Premium hard-wearing urethane coating

	35 lb	45 lb
	2 each	6 each
	35 lb	45 lb
I	4 each	6 each

URETHANE OLYMPIC PL	.ATES - S	SINGLE LB
UPR2-2.5LB-60THD	WT	2.5 lb
UPR2-05LB-60THD	WT	5 lb
UPR2-10LB-60THD	WT	10 lb
UPR2-25LB-60THD	WT	25 lb
UPR2-35LB-60THD	WT	35 lb
UPR2-45LB-60THD	WT	45 lb

URETHANE OLYMPIC PL	ATES -	SINGLE KG
UPR2-1.25KG-60THD	WT	1.25 KG
UPR2-2.5KG-60THD	WT	2.5 KG
UPR2-05KG-60THD	WT	5 KG
UPR2-10KG-60THD	WT	10 KG
UPR2-15KG-60THD	WT	15 KG
UPR2-20KG-60THD	WT	20 KG
UPR2-25KG-60THD	WT	25 KG



URETHAN	URETHANE BUMPER PLATE - SETS											
Platform Set	WT	10 lb	25 lb	35 lb	45 lb							
9-UBP2-PLTLB-THD	QTY	2 each	2 each	2 each	2 each							
Glute Drive Set	WT	10 lb	25 lb	45 lb								
9-UBP2-GLTLB-THD	QTY	4 each	2 each	4 each								


	URETHANE BUMPER PLATE - SETS											
Standard Set	WT	5 KG	10 KG	15 KG	20 KG	25 KG						
9-UBP2-SETKG-THD	QTY	2 each	2 each	2 each	2 each	2 each						
50KG Add-on Set	WT	5 KG	10 KG									
9-UBP2-SMKTKG-THD	QTY	2 each	4 each									
Glute Drive Set	WT	5 KG	10 KG	20 KG								
9-UBP2-GLTKG-THD	QTY	2 each	2 each	2 each								
500KG Set	WT	5 KG	10 KG	15 KG	20 KG	25 KG						
9-UBP2-500KG-THD	QTY	8 each	10 each	6 each	6 each	6 each						

	lb
UBP2-25LB-THD WT 25	
	ilb
UBP2-35LB-THD WT 35	ilb
UBP2-45LB-THD WT 45	ilb

URETHANE BUMPER PLATES - SINGLE										
UBP2-05KG-THD	WT	5 KG								
UBP2-10KG-THD	WT	10 KG								
UBP2-15KG-THD	WT	15 KG								
UBP2-20KG-THD	WT	20 KG								
UBP2-25KG-THD	WT	25 KG								



			ST	RAIGHT E	ARBELL	SET					
Straight Barbell Set	WT	20 lb	30 lb	40 lb	50 lb	60 lb	70 lb	80 lb	90 lb	100 lb	110 lb
9-UBS2-CLUBLB-60THD	QTY	1 each	1 each	1 each	1 each	1 each	1 each	1 each	1 each	1 each	1 each



				EZ CURL	BARBELL	SET					
EZ Curl Barbell Set	WT	10 KG	12.5 KG	15 KG	17.5 KG	20 KG	25 KG	30 KG	35 KG	40 KG	45 KG
9-UBC2-CLUBKG-60THD	QTY	1 each	1 each	1 each	1 each	1 each	1 each	1 each	1 each	1 each	1 each

			Þ	CURL B	ARBELL S	ET					
EZ Curl Barbell Set	WT	20 lb	30 lb	40 lb	50 lb	60 lb	70 lb	80 lb	90 lb	100 lb	110 lb
9-UBC2-CLUBLB-60THD	QTY	1 each	1 each	1 each	1 each	1 each	1 each	1 each	1 each	1 each	1 each

		GATT	2 00011	2 ouon	2 00011			
	500KG Set	WT	5 KG	10 KG	15 KG	20 KG	25 KG	
	9-UBP2-500KG-THD	QTY	8 each	10 each	6 each	6 each	6 each	
١	N	5						
			П		5		15	BEAUTY BELLS  • Straight knurled handles  • Chrome finish

onaigin		
Chrome	finish	

- Stamped weight increments

BEAUTY BELL SET								B	EAUTY	' BELL	SET							
Beauty Bell Set	WT	5 lb	8 lb	10 lb	12 lb	15 lb	Beauty Bell Set	WT	1 KG	2 KG	3 KG	4 KG	5 KG	6 KG	7 KG	8 KG	9 KG	10 KG
9-CDF2LB	QTY	3 pair	3 pair	2 pair	2 pair	2 pair	9-CDF2KG	QTY	1 pair	2 pair	2 pair							

### **STRAIGHT BARBELLS**

- Solid steel heads
- Premium hard-wearing urethane coating
- 10 lb increments ٠

•

- Stainless steel ring at joint ٠
- Ultra-durable hard chrome plated grips in ٠ 32 mm (20-50 lb) and 34 mm (60-110 lb) diameter grips

Τ					
0 KG	25 KG	30 KG	35 KG	40 KG	45 KG
each	1 each				

### EZ CURL BARBELLS

- Solid steel heads ٠
- Premium hard-wearing urethane coating •
- 10 lb increments ٠
- Stainless steel ring at joint
- Ultra-durable hard chrome plated grips in 32 mm (20-50 lb) and 34 mm (60-110 lb) diameter grips

#### **OLYMPIC LIFT BAR** HCOB-2979

- Fits standard Olympic size discs
  - Premium hard chrome coated 17.5" sleeves
- Needle bearings for smooth and even rotation during lifts
- Capped ends for reduced maintenance
- 2000lb load capacity
- 28mm, 20KG

٠

•

### POWER LIFT BAR HCOB-3025

- Fits standard Olympic size discs
- Premium hard chrome coated 17.5" sleeves
- Needle bearings for smooth and even rotation during lifts
- Capped ends for reduced maintenance
- 2000lb load capacity
- 32mm, 20KG

#### EZ CURL BAR HCOB-2966

- Fits standard Olympic size discs
- Hard Chrome Coating
- Capped ends for reduced maintenance
- 30mm diameter

### HEX TRAP BAR PBHC-2936

- Fits standard Olympic size discs
- Hard Chrome Coating
- Capped ends for reduced maintenance
- 32mm grip diameter

٠


2023 | CORE HEALTH & FITNESS

### CUSTOMIZATION

Brand is everything. And now, you can make an even longer lasting impression with customized free weights. With custom colored urethane and up to 2-color logos on weights, plates, dumbbells and barbells you can enhance your brand. Put your best foot forward with Throwdown custom free weights.

11

the








With the invention of strength training machines, Nautilus brought fitness to the masses. Focusing on biomechanics that complement natural human movements, Nautilus makes weightlifting approachable to people at all fitness levels. The authentic approach to building muscle that started 50 years ago is still true today with essential equipment recognized in strength training programs worldwide.

## **SECTION 4**



## **TRUSTED STRENGTH**

### WHAT WE'RE KNOWN FOR

High quality productsA reputable, trustworthy companyHas reliable products with high uptimeThe equipment used by serious enthusiastsThe equipment used in higher end gyms





## NAUTILUS ONE

Nautilus One<sup>™</sup> equipment combines revolutionary weight stack technology, a 4-bar linkage and specialized CAM designs to provide users with smooth resistance and proper muscle loading through the complete range of motion and the most intuitive and user-friendly selection method ever created: a dial. Fewer cams, pulleys and no guide rods extend the life of this product well past other machines.



# **INNOVATIVE WEIGHT SELECT DIAL**

## DESIGN



Nautilus selectorized strength has some of the most innovative and easy to use weight selection systems ever. The weight dial featured on the One product line removes the need for pins and lanyards, which can easily be lost or broken, meaning fewer maintenance headaches. The dial works with an adjustable incremental weight selection. Members will love this intuitive weight adjustment, which is within reach from a seated position.



Nautilus One towers are genius in their simplicity. Unlike traditional weight stacks, plates are stacked side-by-side with minimal use of pulleys and belts. This allows for natural movement mechanics and gives a smooth, plate-loaded workout feel from a selectorized machine. The elimination of guide rods results in less friction, smoother motion, less noise and no maintenance. Plus, the uniform, low profile (47") tower improves line of site and provides a cleaner looking circuit and optional weight systems can be configured to meet the needs of your facility.



### **MODERN TOWER**

### PRODUCT **CUSTOMIZATION**



Make a stronger first impression with custom strength equipment from Nautilus. We have a wide variety of options to help you match the look of your strength equipment to your personal brand, with the ability to create custom colored upholstery, frames and even design custom shrouds with your logo, on select strength lines.

**SEE PAGE 113 FOR MORE DETAILS** 



### **ROTARY TORSO S6RT** w L н

STACK WEIGHT OVERALL WEIGHT SHIPPING WEIGHT



### SEATED LEG CURL S6LC

w	52 IN (132 CM)
L	64 IN (163 CM)
Н	49 IN (124 CM)
STACK WEIGHT	250 LB (125 KG)
OVERALL WEIGHT	758 LB (344 KG)
SHIPPING WEIGHT	893 LB (405 KG)



LEG PRESS S6LP					
w	51 IN (130 CM)				
L	72 IN (183 CM)				
н	57 IN (144 CM)				
STACK WEIGHT	425 LB (200 KG)				
OVERALL WEIGHT	1179 LB (535 KG)				
SHIPPING WEIGHT	1314 LB (596 KG)				



#### **HIP ABDUCTION/ADDUCTION S6AA**

w	41 IN (104 CM)			
L	87 IN (221 CM)			
Н	48 IN (122 CM)			
STACK WEIGHT	250 LB (125 KG)			
OVERALL WEIGHT	751 LB (341 KG)			
SHIPPING WEIGHT	900 LB (408 KG)			







### LAT PULLDOWN S6LATP

w	51 IN (130 CM)
L	72 IN (183 CM)
н	87 IN (221 CM)
STACK WEIGHT	250 LB (125 KG)
OVERALL WEIGHT	780 LB (354 KG)
SHIPPING WEIGHT	913 LB (414 KG)



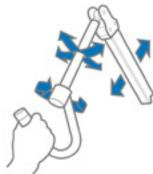
**BICEP CURL S6BC** 

w	63 IN (160 CM)
L	51 IN (130 CM)
н	51 IN (130 CM)
STACK WEIGHT	250 LB (125 KG)
OVERALL WEIGHT	708 LB (321 KG)
SHIPPING WEIGHT	840 LB (381 KG)



FOUR-WAY NECK MACHINE S6FWN

w	64 IN (163 CM)
L	46 IN (117 CM)
н	57 IN (145 CM)
STACK WEIGHT	250 LB (125 KG)
OVERALL WEIGHT	789 LB (358 KG)
SHIPPING WEIGHT	825 LB (375 KG)



### ERGO GRIP TECHNOLOGY

Ergo Grip technology provides complete and



SHOULDER PRESS S6SP

w	64 IN (163 CM)
L	59 IN (150 CM)
н	62 IN (157 CM)
STACK WEIGHT	250 LB (125 KG
OVERALL WEIGHT	751 LB (341 KG
SHIPPING WEIGHT	891 LB (404 KG



#### **TRICEP PRESS S6TP**

w	58 IN (147 CM)
L	59 IN (150 CM)
Н	47 IN (119 CM)
STACK WEIGHT	250 LB (125 KG)
OVERALL WEIGHT	815 LB (370 KG)
SHIPPING WEIGHT	851 LB (386 KG)



**ROW S6MR** 

**CHEST PRESS S6CP** 

**ABDOMINAL CRUNCH S6AB** 

54 IN (137 CM)

62 IN (157 CM)

47 IN (119 CM)

250 LB (125 KG)

727 LB (330 KG)

849 LB (385 KG)

64 IN (163 CM) 58 IN (147 CM)

75 IN (191 CM)

250 LB (125 KG)

745 LB (338 KG)

865 LB (393 KG)

55 IN (140 CM)

53 IN (135 CM)

59 IN (150 CM)

250 LB (125 KG)

760 LB (345 KG)

869 LB (394 KG)

w

L

н

STACK WEIGHT

OVERALL WEIGHT

SHIPPING WEIGHT

w

L

н STACK WEIGHT

OVERALL WEIGHT

SHIPPING WEIGHT

w

L

н

STACK WEIGHT

OVERALL WEIGHT

SHIPPING WEIGHT

independent arm movement enabling a natural, user-defined path of motion.



64 IN (163 CM)
59 IN (150 CM)
62 IN (157 CM)
250 LB (125 KG)
751 LB (341 KG)
891 LB (404 KG



W	58 IN (147 CM)
L	59 IN (150 CM)
н	47 IN (119 CM)
STACK WEIGHT	250 LB (125 KG)
OVERALL WEIGHT	815 LB (370 KG)
SHIPPING WEIGHT	851 LB (386 KG)

41 IN (104 CM)
71 IN (180 CM)
47 IN (119 CM)
250 LB (125 KG)
701 LB (318 KG)
825 LB (375 KG)



### LOW BACK S6LB

w	51 IN (130 CM)
L	50 IN (127 CM)
н	49 IN (124 CM)
STACK WEIGHT	250 LB (125 KG)
OVERALL WEIGHT	719 LB (326 KG)
SHIPPING WEIGHT	845 LB (384 KG)



### LEG EXTENSION S6LE

w	52 IN (132 CM)
L	53 IN (135 CM)
Н	49 IN (124 CM)
STACK WEIGHT	250 LB (125 KG)
OVERALL WEIGHT	729 LB (331 KG)
SHIPPING WEIGHT	864 LB (392 KG)

## INSPIRATION

TRUSTED STRENGTH


NAUTILUS

Proudly designed in the USA with beautiful, modern aesthetics and uniform towers, Nautilus Inspiration Strength<sup>®</sup> makes a powerful first impression.

Each machine captures the essence of natural movement. Members will appreciate the many easy to use and easy to see features like our patented Lock N Load® weight selection system, the wrap-around assisted seat adjustment, lenticular image placards, pre-stretch and range of motion controls designed to enhance each user's experience.



ROTARY 1	ORSO IPRT3
W	58 IN (147 CM)
/ L /	34 IN (86 CM)
н	64 IN (163 CM)
STACK WEIGHT	200 LB (91 KG)
OVERALL WEIGHT	560 LB (254 KG)
SHIPPING WEIGHT	655 LB (297 KG)



### **CHEST PRESS IPVP3**

w	59 IN (150 CM)
L	43 IN (109 CM)
н	76 IN (193 CM)
STACK WEIGHT	240 LB (109 KG)
OVERALL WEIGHT	664 LB (301 KG)
SHIPPING WEIGHT	730 LB (331 KG)
	the second se

### LOCK N LOAD® **WEIGHT SELECTION** SYSTEM



Nautilus selectorized strength has some of the most innovative and easy to use weight selection systems ever. Lock N Load® removes the need for pins, which can easily be lost or broken, meaning fewer maintenance headaches. Members will love the intuitive weight adjustment, which is as simple as flipping a switch.



The iconic Nautilus pullover chine that provides 250° of lats, pecs and abs.



### MOVEMENT

ICONIC

movement is now available in the Inspiration line. Dubbed the "Squat of the upper body" by Nautilus founder Arthur Jones, the pullover is a powerful mashoulder rotation, working the

### PRODUCT **CUSTOMIZATION**



Make a stronger first impression with custom strength equipment from Nautilus. We have a wide variety of options to help you match the look of your strength equipment to your personal brand, with the ability to create custom colored upholstery, frames and even design custom shrouds with your logo, on select strength lines.

#### **SEE PAGE 113 FOR MORE DETAILS**



w	50 IN (127 CM)
L	45 IN (114 CM)
н	77 IN (196 CM)
STACK WEIGHT	240 LB (108 KG)
OVERALL WEIGHT	690 LB (313 KG)
SHIPPING WEIGHT	772 LB (350 KG)



w	58 IN (147 CM)
L	60 IN (152 CM)
н	64 IN (163 CM)
STACK WEIGHT	200 LB (91 KG)
OVERALL WEIGHT	609 LB (276 KG)
SHIPPING WEIGHT	697 LB (316 KG)



#### **TRICEP EXTENSION IPTE3**

w	54 IN (136 CM)
L	57 IN (147 (CM)
н	64 IN (161 CM)
STACK WEIGHT	240 LB (109 KG)
OVERALL WEIGHT	620 LB (281 KG)
SHIPPING WEIGHT	694 LB (315 KG)



w	55 IN (140 CM)
L	55 IN (140 CM)
н	77 IN (196 CM)
STACK WEIGHT	240 LB (109 KG)
OVERALL WEIGHT	715 LB (324 KG)
SHIPPING WEIGHT	805 LB (365 KG)

**PEC FLY/ REAR DELTOID IPPF3** 

w	58 IN (147 CM)
L	46 IN (117 CM)
н	80 IN (203 CM)
STACK WEIGHT	240 LB (109 KG
OVERALL WEIGHT	706 LB (320 KG
SHIPPING WEIGHT	798 LB (362 KG





**BILATERAL ARM CURL IPBA3** 

w	56 IN (142 CM)
L	45 IN (114 CM)
Н	64 IN (163 CM)
STACK WEIGHT	200 LB (91 KG)
OVERALL WEIGHT	618 LB (280 KG)
SHIPPING WEIGHT	692 LB (314 KG)

NAUTILUS / SECTION 4



#### LEG PRESS IPLP3

w	54 IN (137 CM)
L	74 IN (187 CM)
Н	64 IN (163 CM)
STACK WEIGHT	400 LB (181 KG)
OVERALL WEIGHT	1,120 LB (508 KG)
SHIPPING WEIGHT	1,204 LB (546 KG)

**GLUTE PRESS IPGM4** 

45 IN (114 CM)

75 IN (191 CM)

64 IN (163 CM)

240 LB (109 KG)

600 LB (272 KG)

679 LB (308 KG)

w

L

н

STACK WEIGHT

OVERALL WEIGHT

SHIPPING WEIGHT



#### **ABDOMINAL CRUNCH IPAC3**

w	52 IN (132 CM)
L	51 IN (130 CM)
н	64 IN (163 CM)
STACK WEIGHT	200 LB (91 KG)
OVERALL WEIGHT	684 LB (310 KG)
SHIPPING WEIGHT	776 LB (352 KG)

**LEG EXTENSION IPLE5** 

LEG CURL IPLC3

**TRICEP DIP IPTD4** 

48 IN (122 CM)

53 IN (135 CM)

64 IN (163 CM)

240 LB (109 KG)

717 LB (325 KG)

800 LB (363 KG)

46 IN (117 CM)

64 IN (163 CM)

64 IN (163 CM)

240 LB (109 KG)

743 LB (337 KG)

833 LB (378 KG)

52 IN (132 CM)

51 IN (130 CM)

64 IN (163 CM)

240 LB (109 KG)

750 LB (340 KG)

831 LB (377 KG)

w

L

н

STACK WEIGHT

OVERALL WEIGHT

SHIPPING WEIGHT

w

L н

STACK WEIGHT

OVERALL WEIGHT

SHIPPING WEIGHT

w

L н

STACK WEIGHT

OVERALL WEIGHT

SHIPPING WEIGHT



#### M) CM) CM) (G) KG)



**ABDUCTION/ ADDUCTION IPAA4** 

w	55 IN (140 CM)
L	56 IN (142CM)
н	64 IN (163 CM)
STACK WEIGHT	200 LB (91 KG)
VERALL WEIGHT	657 LB (298 KG)
HIPPING WEIGHT	734 LB (333 KG)



NP-D9302	
w	62 IN (157 CM)
L	46 IN (117 CM)
н	88 IN (224 CM)
STACK WEIGHT	2 X 400 LB (2 X 181 KG) 2 X 100 LB (AT HANDLE)
OVERALL WEIGHT	1,308 LB (593 KG)
SHIPPING WEIGHT	1,394 LB (632 KG)



#### **DUAL ADJUSTABLE PULLEY**

NP-D9302	
w	62 IN (157 CM)
L	46 IN (117 CM)
н	88 IN (224 CM)
STACK WEIGHT	2 X 400 LB (2 X 181 KG) 2 X 100 LB (AT HANDLE)
OVERALL WEIGHT	1,308 LB (593 KG)
SHIPPING WEIGHT	1,394 LB (632 KG)



w	55 IN (140 CM)
L	56 IN (142CM)
н	64 IN (163 CM)
STACK WEIGHT	200 LB (91 KG)
OVERALL WEIGHT	657 LB (298 KG)
SHIPPING WEIGHT	734 LB (333 KG)



	BUUUL
w	62 IN (157 CM)
L	46 IN (117 CM)
н	88 IN (224 CM)
STACK WEIGHT	2 X 400 LB (2 X 181 KG) 2 X 100 LB (AT HANDLE)
/ERALL WEIGHT	1,308 LB (593 KG)
IIPPING WEIGHT	1,394 LB (632 KG)




<b>BICEPS CURL IPBC3</b>	
w	56 IN (142 CM)
L	45 IN (114 CM)
н	64 IN (163 CM)

L	45 IN (114 CM)
Н	64 IN (163 CM)
STACK WEIGHT	200 LB (91 KG)
OVERALL WEIGHT	613 LB (278 KG)
SHIPPING WEIGHT	699 LB (317 KG)

#### 2023 | CORE HEALTH & FITNESS









#### VERTICAL ROW IPVR3



#### PULL OVER IPPO3

w	58 IN (147 CM)
L	58 IN (147 CM)
Н	64 IN (163 CM)
STACK WEIGHT	200 LB (91 KG)
OVERALL WEIGHT	693 LB (314 KG)
SHIPPING WEIGHT	783 LB (355 KG)

#### SHOULDER PRESS IPSP3



#### **DELTOD RAISE IPDR3**

w	52 IN (132 CM)
L	47 IN (119 CM)
н	64 IN (163 CM)
STACK WEIGHT	200 LB (91 KG)
OVERALL WEIGHT	618 LB (280 KG)
SHIPPING WEIGHT	686 LB (311 KG)



#### **BACK EXTENSION IPBE3**

w	51 IN (130 CM)
L	50 IN 127 CM)
Н	64 IN (163 CM)
STACK WEIGHT	200 LB (91 KG)
OVERALL WEIGHT	600 LB (272 KG)
SHIPPING WEIGHT	688 LB (312 KG)

IMPACT

NAUTILUS

TRUSTED STRENGTH

The Impact<sup>®</sup> Strength line brings many subtle innovations to the power of your next weight training workout. It is the evolution of the proven biomechanics and user features that have made the Impact Strength line a solid, competitive product. This line retains all the unique, proven, individual design features that customers have stated are ideal, such as pre-stretch, start assist, range of motion selection and graduated heavy weight stacks. Impact Strength incorporates biomechanics features that have established its position as a competitive and diverse strength product line.





100 <sup>b</sup>	]	100%
120 <sup>th</sup>		120 <sup>b</sup>
140 <sup>b</sup>		140
160 <sup>b</sup>	-1	160 <sup>b</sup>
180 <sup>th</sup>		180%
200 <sup>th</sup>	- i	200 <sup>b</sup>
220 <sup>b</sup>		220=

Nautilus selectorized strength has some of the most innovative and easy to use weight selection systems ever. Lock N Load<sup>®</sup> removes the need for pins, which can easily be lost or broken, meaning fewer maintenance headaches. Members will love the intuitive weight adjustment, which is as simple as flipping a switch.

### SMOOTH **OPERATORS**



User friendly features like the ratcheting vertical seat adjustments and simple pop pin range of motion adjustments allow members to easily and effectively use the equipment.



#### REMEMBER **THE STAPLES**



The Chin Dip Assist has become a staple strength product because it allows the user to adjust their desired weight balance and build the muscles needed for these bodyweight exercises. With the innovative Lock N Load<sup>®</sup> weight stack and updates for an even more durable construction, this machine will be at home in any weight room.



#### **DELTOID FLY 9NA-S4304** w L н STACK WEIGHT **OVERALL WEIGHT**

DELIVID HAISE SINA-34302	
w	46 IN (117 CM)
L	51 IN (130 CM)
н	60 IN (152 CM)
STACK WEIGHT	130 LB (65 KG)
OVERALL WEIGHT	479 LB (217 KG)
SHIPPING WEIGHT	560 LB (254 KG)



#### VERTICAL ROW 9NA-S3301

w	45 IN (114 CM)
L	62 IN (157 CM)
Н	60 IN (152 CM)
STACK WEIGHT	260 LB (130 KG)
OVERALL WEIGHT	598 LB (271 KG)
SHIPPING WEIGHT	684 LB (310 KG)



#### **INCLINE PRESS 9NA-S2301**

w	51 IN (130 CM)
L	75 IN (191 CM)
н	60 IN (152 CM)
STACK WEIGHT	260 LB (130 KG)
OVERALL WEIGHT	690 LB (313 KG)
SHIPPING WEIGHT	814 LB (369 KG)

SHIPPING WEIGHT



#### LOW ROW 9NA-S3306 w L н STACK WEIGHT OVERALL WEIGHT

29 IN (72 CM) 90 IN (119 CM) 86 IN (218 CM) 260 LB (130 KGS) 565 LB (256 KGS) SHIPPING WEIGHT 624 LB (283 KGS)





#### FIXED LAT PULL DOWN 9NA-S3303

w	43 IN (109 CM)
L	64 IN (163 CM)
Н	80 IN (203 CM)
STACK WEIGHT	260 LB (130 KG)
OVERALL WEIGHT	673 LB (305 KG)
SHIPPING WEIGHT	754 LB (342 KG)



#### KNEELING LEG CURL 9NA-S1311

w	44 IN (112 CM)
L	51 IN (130 CM)
н	60 IN (152 CM)
STACK WEIGHT	130 LB (65 KG)
OVERALL WEIGHT	434 LB (197 KG)
SHIPPING WEIGHT	505 LB (229 KG)



#### LEG EXTENSION 9NA-S1312

w	38 IN (145 CM)
L	57 IN (97 CM)
н	60 IN (152 CM)
STACK WEIGHT	260 LB (130 KG)
OVERALL WEIGHT	609 LB (276 KG)
SHIPPING WEIGHT	668 LB (303 KG)



#### STANDING CALF 9NA-S1309

w	49 IN (124 CM)
L	41 IN (104 CM)
н	62 IN (151 CM)
STACK WEIGHT	260 LB (130 KG)
OVERALL WEIGHT	635 LB (288 KG)
SHIPPING WEIGHT	706 LB (320 KG)



#### SEATED LEG CURL 9NA-S1313

w	39 IN 99 CM)
L	70 IN (178 CM)
н	60 IN (152 CM)
STACK WEIGHT	260 LB (130 KG)
OVERALL WEIGHT	664 LB (301 KGS)
SHIPPING WEIGHT	732 LB (332 KGS)



#### CHEST PRESS 9NA-S4301

w	52 IN (132 CM)
L	50 IN (127 CM)
н	60 IN (152 CM)
STACK WEIGHT	260 LB (130 KG)
OVERALL WEIGHT	596 LB (270 KG)
SHIPPING WEIGHT	666 LB (302 KG)



ABDUCTOR 9NA-S1307

SEATED LEG PRESS 9NA-S1305

47 IN (119 CM)

74 IN (187 CM)

65 IN (165 CM)

360 LB (180 KG)

968 LB (439 KG)

1078 LB (489 KG)

48 IN (122 CM)

67.5 IN (171 CM)

60 IN (152 CM)

180 LB (90 KG)

543 LB (237 KG)

613 LB (278 KG)

w

L н

STACK WEIGHT

OVERALL WEIGHT

SHIPPING WEIGHT

w

L

н

STACK WEIGHT

**OVERALL WEIGHT** 

SHIPPING WEIGHT

#### LEG CURL 9NA-S1301

w	38 IN (97 CM)
L	71 IN (180 CM)
н	60 IN (152 CM)
STACK WEIGHT	180 LB (90 KG)
OVERALL WEIGHT	516 LB (234 KG)
SHIPPING WEIGHT	589 LB (267 KG)



# w 48 IN (122 CM)





L	67.5 IN (171 CM)
Н	60 IN (152 CM)
STACK WEIGHT	180 LB (90 KG)
OVERALL WEIGHT	523 LB (237 KG)
SHIPPING WEIGHT	613 LB (278 KG)

#### 2023 | CORE HEALTH & FITNESS

#### NAUTILUS / SECTION 4

76

30 IN (76 CM)
50 IN (127 CM)
79 IN (201 CM)
220 LB (110 KG)
580 LB (263 KG)
646 LB (293 KG)



#### LAT PULL DOWN 9NA-S3305

w	55 IN (140 CM)
L	47 IN (119 CM)
н	98 IN (249 CM)
STACK WEIGHT	260 LB (130 KG)
OVERALL WEIGHT	593 LB (269 KG)
SHIPPING WEIGHT	642 LB (291 KG)



#### DELTOID BAISE 9NA-S4302



#### **TRICEP EXTENSION 9NA-S5302**

w	46 IN (117 CM)
L	47 IN (119 CM)
н	60 IN (152 CM)
STACK WEIGHT	180 LB (90 KG)
OVERALL WEIGHT	499 LB (226 KG)
SHIPPING WEIGHT	580 LB (263 KG)



#### SHOULDER PRESS 9NA-S4307

w	53 IN (135 CM)
L	64 IN (163 CM)
н	60 IN (152 CM)
STACK WEIGHT	260 LB (130 KG)
OVERALL WEIGHT	620 LB (281 KG)
SHIPPING WEIGHT	684 LB (310 KG)



**BICEPS CURL 9NA-S5301** 

w	46 IN (117 CM)
L	58 IN (147 CM)
н	60 IN (152 CM)
STACK WEIGHT	180 LB (90 KG)
OVERALL WEIGHT	545 LB (247 KG)
SHIPPING WEIGHT	626 LB (284 KG)



LOW BACK 9NA-S3302

w	46 IN (117 CM)
L	53 IN (135 CM)
н	60 IN (152 CM)
STACK WEIGHT	260 LB (130 KG)
OVERALL WEIGHT	593 LB (269 KG)
SHIPPING WEIGHT	676 LB (306 KG)



#### DIP MACHINE 9NA-S5303

w	42 IN (107 CM)
L	55 IN (140 CM)
н	65 IN (165 CM)
STACK WEIGHT	260 LB (130 KG)
OVERALL WEIGHT	540 LB (245 KG)
HIPPING WEIGHT	629 LB (285 KG)



#### CHIN DIP ASSIST 9NA-S6334

w	60 IN (152 CM)
L	50 IN (127 CM)
Н	91 IN (231 CM)
STACK WEIGHT	200 LB (100 KG)
OVERALL WEIGHT	776 LB (352 KG)
SHIPPING WEIGHT	836 LB (379 KG)



#### ABDOMINAL 9NA-S6301

w	43 IN (109 CM)
L	59 IN (150 CM)
н	60 IN (152 CM)
STACK WEIGHT	130 LB (65 KG)
OVERALL WEIGHT	382 LB (173 KG)
SHIPPING WEIGHT	492 LB (223 KG)

# **PRODUCT CUSTOMIZATION**

Make a stronger first impression with custom strength equipment from Nautilus. We have a wide variety of options to help you match the look of your strength equipment to your personal brand, with the ability to create custom colored upholstery, frames and even design custom shrouds with your logo, on select strength lines.

SEE PAGE 113 FOR MORE DETAILS



# INSTINCT

NAUTILUS

TRUSTED STRENGTH

Welcoming to users of all levels, Instinct<sup>®</sup> Strength is a full line of intuitive machines with easy adjustments, offering users a quick and complete workout. Perfectly suited to be a basic strength line or circuit system, Instinct effectively complements more specialized lines. Users can complete a circuit on their own or with the assistance of an instructor in just 30 minutes. Instinct Strength offers both single and dual function units to meet the needs of any space or facility. The versatility of Instinct's small footprint also lets you get the most from minimal space, while blending seamlessly with our cardio line for a cohesive facility look.



#### LOCK N LOAD® **WEIGHT SELECTION** SYSTEM

1005		1000
100 <sup>b</sup>		100%
120°		120 <sup>b</sup>
140 <sup>b</sup>		140%
160 <sup>b</sup>	-1	160 <sup>b</sup>
180 <sup>th</sup>	_ <b>]</b>	180
200 <sup>b</sup>	- 1	200
220 <sup>b</sup>		220

Nautilus selectorized strength has some of the most innovative and easy to use weight selection systems ever. Lock N Load<sup>®</sup> removes the need for pins, which can easily be lost or broken, meaning fewer maintenance headaches. Members will love the intuitive weight adjustment, which is as simple as flipping a switch.

**A FULLY** 

Transparent weight towers the Kevlar transmission belt replacement.



#### LOADED TOWER



create increased visibility and provides extended life and easy

#### MAXIMIZING SPACE



Dual function machines allow for facilities with space limitations to get more great exercises in a smaller space. With multi-position grips, the innovative Lock N Load weight stack and simple switching between multiple exercises, Instinct gives you the most for your small footprint.



47 IN (119 CM)
60 IN (152 CM)
73 IN (185 CM)
235 LB (107KG)
515 LB (234 KG)
584 LB (265 KG)



#### **DUAL PECTORAL FLY/REAR DELTOID**

9NL-D2110	
W	50 IN (127 CM)
L	54 IN (137 CM)
Н	79 IN (201 CM)
STACK WEIGHT	190 LB (86 KG)
OVERALL WEIGHT	426 LB (193 KG)
SHIPPING WEIGHT	497 LB (226 KG)



w L н STACK WEIGHT OVERALL WEIGHT

SHIPPING WEIGHT





w

L н

STACK WEIGHT



ONOCEDENT	LOO ONE OTHOU
w	53 IN (135 CM)
L	58 IN (147 CM)
н	55 IN (140 CM)
STACK WEIGHT	190 LB (86 KG)
OVERALL WEIGHT	448 LB (203 KG)
SHIPPING WEIGHT	496 LB (225 KG)



**TRICEPS EXTENSION 9NL-S5110** 

w	39 IN (99 CM)
L	40 IN (102 CM)
н	55 IN (140 CM)
STACK WEIGHT	190 LB (86 KG)
OVERALL WEIGHT	421 LB (191 KG)
SHIPPING WEIGHT	454 LB (206 KG)



#### LEG CURL 9NL-S1011

w	37 IN (94 CM)
L	56 IN (140 CM)
Н	55 IN (140 CM)
STACK WEIGHT	190 LB (86 KG)
OVERALL WEIGHT	469 LB (213 KG)
SHIPPING WEIGHT	490 LB (222 KG)



**DUAL INNER/OUTER THIGH** 9NL-D1015

w	27 IN (69 CM)
L	57 IN (145 CM)
н	55 IN (140 CM)
STACK WEIGHT	150 LB (68 KG)
OVERALL WEIGHT	451 LB (205 KG)
SHIPPING WEIGHT	520 LB (236 KG)



#### **DUAL ABDOMINAL/LOWER BACK** 9NL-D6330

•••=	
W	40 IN (102 CM)
L	45 IN (114 CM)
Н	55 IN (140 CM)
STACK WEIGHT	120 LB (54 KG)
OVERALL WEIGHT	369 LB (168 KG)
SHIPPING WEIGHT	522 LB (237 KG)



#### LEG EXTENSTION 9NL-S1010

w	37 IN (94 CM)
L	41 IN (104 CM)
Н	55 IN (140 CM)
STACK WEIGHT	190 LB (86 KG)
OVERALL WEIGHT	436 LB (198 KG)
SHIPPING WEIGHT	457 LB (207 KG)



#### **DUAL LEG EXTENSION/LEG CURL** 9NL-D1014

9NL-D1014	
w	37 IN (94 CM)
L	56 IN (142 CM)
н	55 IN (140 CM)
STACK WEIGHT	190 LB (86 KG)
OVERALL WEIGHT	484 LB (220 KG)
SHIPPING WEIGHT	553 LB (251 KG)



#### GLUTE PRESS 9NL-S1012

w	37 IN (94 CM)
L	67 IN (170 CM)
Н	55 IN (140 CM)
STACK WEIGHT	120 LB (55 KG)
OVERALL WEIGHT	313 LB (142 KG)
SHIPPING WEIGHT	353 LB (160 KG)

L 49 IN (124 CM)
H 55 IN (140 CM)
STACK WEIGHT 235 LB (107 KG)
OVERALL WEIGHT 427 LB (194 KG)
SHIPPING WEIGHT 474 LB(215 KG)



**DUAL LEG PRESS/CALF RAISE** 

9NL-D1013

39 IN (99 CM)

74 IN (188 CM)

55 IN (140 CM)

235 LB (107 KG)

612 LB (278 KG)

689 LB (313 KG)

w

L

н

STACK WEIGHT

OVERALL WEIGHT

SHIPPING WEIGHT

### 28 IN (71 CM) w



# CHEST PRESS 9NL-S2100



DUAL MULTI-PRESS 9NL-D2120

55 IN (140 CM) 74 IN (188 CM)

55 IN (140 CM)

235 LB (107 KG)

506 LB (230 KG)

w

L

н

STACK WEIGHT

OVERALL WEIGHT



#### LAT PULL DOWN 9NL-S3310

#### VERTICAL ROW 9NL-S3320

w	46 IN (117 CM)
L	48 IN (122 CM)
н	55 IN (140 CM)
STACK WEIGHT	235 LB (107 KG)
OVERALL WEIGHT	405 LB (183 KG)
SHIPPING WEIGHT	452 LB (205 KG)



#### **BICEPS CURL 9NL-S5100**

w	39 IN (99 CM)
L	40 IN (102 CM)
Н	55 IN (140 CM)
STACK WEIGHT	190 LB (86 KG)
OVERALL WEIGHT	416 LB (186 KG)
SHIPPING WEIGHT	450 LB (204 KG)

#### DUAL BICEPS CURL/TRICEPS EXTENSION 9NL-D5120

39 IN (99 CM)
52 IN (132 CM)
55 IN (140 CM)
190 LB (86 KG)
395 LB (180 KG)
463 LB (210 KG)



#### **ROTARY TORSO 9NL-S6300**

w	38 IN (97 CM)
L	39 IN (99 CM)
н	55 IN 140 (CM)
STACK WEIGHT	190 LB (86 KG)
OVERALL WEIGHT	418 LB (190 KG)
SHIPPING WEIGHT	474 LB (215 KG)



# **DUAL ADJUSTABLE PULLEY 9NL-D2002**

The Instinct Dual Adjustable Pulley features an integrated pull up bar with multi-grip hand positioning, steel shrouds that allow for customization and branding as well as rubber grip adjustment feet. The 2:1 lifting ratio has a smooth, low inertia operation and effective resistance of 100 LB (50 KG). The accessory rack hosts multiple pulley attachments which includes 2 stirrups grips, an ankle strap, a long bar and triceps/biceps curl bar. Plus, the DAP features our patented Lock N Load® weight selection system and a simple, intuitive workout placard.

WIDTH	
LENGTH	
HEIGHT	
STACK WEIGHT	
OVERALL WEIGHT	
SHIPPING WEIGHT	



#### ADJUSTABLE ABDOMINAL DECLINE **BENCH 9NN-B7200**

w	25 IN (64 CM)
L	53 IN (135 CM)
н	34 IN (86 CM)
OVERALL WEIGHT	95 LB (43 KG)
SHIPPING WEIGHT	110 LB (50 KG)



#### **OLYMPIC FLAT BENCH 9NN-B7503**

w	61 IN (155 CM)
L	63 IN (160 CM)
н	54 IN (137 CM)
OVERALL WEIGHT	185 LB (84 KG)
SHIPPING WEIGHT	203 LB (92 KG)



w	61 IN (155 CM)
L	63 IN (160 CM)
н	54 IN (137 CM)
OVERALL WEIGHT	185 LB (84 KG)
SHIPPING WEIGHT	203 LB (92 KG)



#### **MULTI-ADJUSTABLE BENCH 100** 9NN-87506

914IN-D/200	
25 IN (64 CM)	
61 IN (155 CM)	
17 IN (44 CM)	
80 LB (36 KG)	
113 LB (51 KG)	



#### **DUMBBELL RACK 10-PAIR/2 TIER** 9NN-R8001

W 105 IN (267 CM)
L 29 IN (74 CM)
H 37 IN (94 CM)
OVERALL WEIGHT 221 LB (100 KG)
SHIPPING WEIGHT 251 LB (114 KG)



#### **DUMBBELL RACK 10-PAIR/3 TIER** 9NN-88002

w	69 IN (175 CM)
L	29 IN (74 CM)
н	50 IN (127 CM)
OVERALL WEIGHT	243 LB (110 KG)
SHIPPING WEIGHT	267 LB (121 KG)



9ININ-R0002	
)	
)	
3)	
3)	

**AB BENCH** 

9NN-B7505

37 IN (94 CM)

61 IN (155 CM)

42 IN (106 CM)

148 LB (67 KG)

172 LB (78 KG)

w

L

н

OVERALL WEIGHT

SHIPPING WEIGHT





w	69 IN (175 CM)
L	29 IN (74 CM)
н	50 IN (127 CM)
OVERALL WEIGHT	243 LB (110 KG)
SHIPPING WEIGHT	267 LB (121 KG)





**OLYMPIC INCLINE BENCH** 

9NN-B7201

w

L н

OVERALL WEIGHT

SHIPPING WEIGHT

#### **45 DEGREE BACK EXTENSION** 9NN-B7502

w	32 IN (81 CM)
L	54 IN (137 CM)
н	39 IN (99 CM)
OVERALL WEIGHT	97 LB (44 KG)
SHIPPING WEIGHT	108 LB (49 KG)



### MULTI-ADJUSTABLE BENCH

w	27 IN (69 CM)
L	53 IN (135 CM)
н	18 IN (46 CM)
OVERALL WEIGHT	73 LB (33 KG)
SHIPPING WEIGHT	84 LB (50 KG)



9NN-B7501

w	27 IN (69 CM)
L	53 IN (135 CM)
н	18 IN (46 CM)
OVERALL WEIGHT	73 LB (33 KG)
SHIPPING WEIGHT	84 LB (50 KG)



36 IN (91 CM) 66 IN (168 CM) 81 IN (207 CM) 2 X 400 LB (2 X 181 KG) 2 X 100 LB (AT HANDLE)

> 894 LB (406 KG) 932 LB (423 KG)



# **HUMANSPORT**

With a design inspired by the graceful, natural motions of the human body, HumanSport<sup>™</sup> offers a truly unique and human way of conditioning. HumanSport is so simple, intuitive and natural that it feels as if it were custom-built for each and every user. Seven dual-function cable-based machines provide a complete range of workouts for total body training. When paired with the provided programming designed by our Master Trainers, HumanSport makes a powerful addition to any facility.



### LOCK N LOAD® **WEIGHT SELECTION** SYSTEM

100 <sup>b</sup>	]	100%
120 <sup>th</sup>		120 <sup>b</sup>
140 <sup>b</sup>		140
160 <sup>b</sup>	j	160 <sup>b</sup>
180 <sup>th</sup>	1	180 <sup>th</sup>
200 <sup>b</sup>		200
220 <sup>b</sup>	- i	220*
LLO		

Nautilus selectorized strength has some of the most innovative and easy to use weight selection systems ever. Lock N Load<sup>®</sup> removes the need for pins, which can easily be lost or broken, meaning fewer maintenance headaches. Members will love the intuitive weight adjustment, which is as simple as flipping a switch.



DESIGN

Designed with two weight stacks, HumanSport machines offer multiple training options for programs such as: Aerobics Back Strength • • Stay Young & Fit


- Tennis •
- Golf •
- •
- Ski
- Running
- Soccer •
- Cycling •
- Climbing



### **DUAL WEIGHT STACK**

Strength for Athletes

### **HUMANSPORT FUNCTIONAL** TRAINING



HumanSport is designed to allow unlimited resistance training options through movements in the seated isolated position, seated unstable position and standing position. By utilizing all three, your fitness staff can create any number of unique goal-based programs to cater to your desired client groups. These programs can be used for one-on-one personal training or to capitalize on small group training. Give your members an outstanding functional training tool and gain the ability to target all new client groups with HumanSport.



#### **FREEDOM TRAINER HSFT3**

w	75 IN (191 CM) Arms Extended Left and Right 125 IN (317 CM)
L	43 IN (108 CM)
н	72 IN (182 CM) Arms Extended Vertically Up 92 IN (234 CM)
STACK WEIGHT	2X 80 LB (2x 36 KG)
OVERALL WEIGHT	1,100 LB (499 KG)
SHIPPING WEIGHT	1,150 LB (522 KG)



#### **ARM CRUNCH HSAC3**

w	39 IN (99 CM)
L	43 IN (109 CM)
н	68 IN (172 CM)
STACK WEIGHT	2X 88 LB (2X 40 KG)
OVERALL WEIGHT	655 LB (298 KG)
SHIPPING WEIGHT	767 LB (348 KG)



#### **TOTAL DETLS HSTD3**

w	29 IN (74 CM)
L	78 IN (198 CM)
н	64 IN (163 CM)
STACK WEIGHT	2X 88 LB (2X 40 KG)
OVERALL WEIGHT	600 LB (273 KG)
SHIPPING WEIGHT	787 LB (357 KG)



#### LAT PULLEY HSLP3

w	58 in (147 cm)
L	58 in (147 cm)
н	83 in (211 cm)
STACK WEIGHT	2x 88 LB (2x 40 KG)
OVERALL WEIGHT	655 LB (298 KG)
SHIPPING WEIGHT	772 LB (351 KG)



w	
L	
н	
STACK WEIGHT	
OVERALL WEIGHT	
SHIPPING WEIGHT	



#### WHEELCHAIR ACCESSIBLE

3:1 cable ratio for low starting resistance

Open design allowing for wheelchair access

Easily adjustable, counter balanced pivot handles, even while in the seated position

Weight stack utilizes Lock N Load switch technology for quick and easy weight selection even while seated



#### WHEELCHAIR ACCESSIBLE

2:1 cable ratio for low starting resistance

Flat anti-skid plate that can be used to roll in a wheelchair

Adjustable stabilizer pad

Seat is eliminated allowing for wheelchair access Accessory handles are optimally placed for easy access while in the seated position

Weight stack utilizes Lock N Load switch technology for quick and easy weight selection even while seated



#### WHEELCHAIR ACCESSIBLE

2:1 cable ratio for low starting resistance

Fold away seat to allow for wheelchair access

Accessory handles are optimally placed for easy access while in the seated position

Weight stack utilizes Lock N Load switch technology for quick and easy weight selection even while seated



#### WHEELCHAIR ACCESSIBLE

2:1 cable ratio for low starting resistance

Fold away seat to allow for wheelchair access

Knee pad adjustment stabilizes users lifting heavy loads

Accessory handles are optimally placed for easy access while in the seated position

Weight stack utilizes Lock N Load switch technology for quick and easy weight selection even while seated



Fold away seat to allow for wheelchair access

access while in the seated position

technology for quick and easy weight selection even while seated

#### SHOULDER CHEST HSSC3

63 in (160 cm)
45 in (114 cm)
64 in (163 cm)
2x 88 LB (2x 40 KG)
655 LB (298 KG)
772 LB (351 KG)



#### PULL LIFT HSPL3

w	39 in (99 cm)
L	78 in (198 cm)
н	95 in (241 cm)
STACK WEIGHT	2x 88 LB (2x 40 KG)
OVERALL WEIGHT	750 LB (341 KG)
SHIPPING WEIGHT	850 LB (386 KG)



#### WHEELCHAIR ACCESSIBLE

2:1 cable ratio for low starting resistance

Accessory handles are optimally placed for easy

Weight stack utilizes Lock N Load switch



#### **TOTAL LEGS HSTL3**

w	39 in (99 cm)
L	64 in (163 cm)
Н	65 in (165 cm)
STACK WEIGHT	2x 88 LB (2x 40 KG)
OVERALL WEIGHT	691 LB (314 KG)
SHIPPING WEIGHT	772 LB (350 KG)

# LEVERAGE

NAUTILUS

RUSTED STRENGTH

The Nautilus Leverage<sup>®</sup> line offers a one-of-a-kind plate loaded experience with features that outshine the competition. Leverage features stainless steel knurled grips, assisted seat adjustments and user pre-stretch settings. Using multiple levers and cams, Leverage creates a unique lifting profile for each movement that maximizes the mechanics of the human body. With a sleek look and integrated storage, the Leverage strength line will appeal to facility operators and their members. It's all about the feel and once you've exercised on Leverage, pushing and pulling weight plates will never be the same again.





#### **A PERFECT** PARTNERSHIP





Throwdown Free Weights pair perfectly with Nautilus Strength products allowing you to get everything in one place. You can even find free weight sets crafted specifically for popular Nautilus Benches & Racks, Leverage and Plate Loaded products.



Leverage is about the freedom to build, create and show off. Designed with low load points, one-of-a-kind lever and pivot points for optimum biomechanics and intuitive touch points and user-friendly gas shock assisted seat adjust.



#### PRODUCT **CUSTOMIZATION**



We know what it takes to build an authentic, meaningful brand experience. Our customization program is the perfect way to leverage your personal brand and make a strong first impression. Get Leverage machines in a variety of custom frame color and upholstery options.

**SEE PAGE 113 FOR MORE DETAILS** 



## **DEADLIFT SHRUG NP-L3006**

Working out with plates is one of the most effective ways to train, which is why plate loaded machines are a staple for facilities. Whether you are looking to build a full strength circuit or round out your offering with specific pieces, Nautilus Leverage<sup>®</sup> offers the best machines for plate workouts. Each machine is built strong enough to stand up to full commercial use and is designed to make plate workouts as effective, rewarding and safe as possible.

WIDTH	61 IN (156 CM)
LENGTH	74 IN (188 CM)
HEIGHT	31 IN (79 CM)
OVERALL WEIGHT	249 LB (113 KG)
SHIPPING WEIGHT	393 LB (178 KG)



#### CHEST PRESS 9NP-L2002

w	59 IN (150 CM)
L	71 IN (180 CM)
Н	58 IN (147 CM)
STACK WEIGHT	N/A
OVERALL WEIGHT	481 LB (218 KG)
SHIPPING WEIGHT	622 LB (282 KG)



#### LAT PULL DOWN 9NP-L3003

w	51 IN (130 CM)
L	81 IN (206 CM)
н	80 IN (203 CM)
STACK WEIGHT	N/A
OVERALL WEIGHT	406 LB (184 KG)
SHIPPING WEIGHT	541 LB (245 KG)



#### **BICEPS CURL 9NP-L5002**

w	62 IN (157 CM)
L	61 IN (155 CM)
н	41 IN (104 CM)
STACK WEIGHT	N/A
OVERALL WEIGHT	465 LB (211 KG)
SHIPPING WEIGHT	629 LB (285 KG)



w	51 IN (130 CM)
L	71 IN (180 CM)
н	58 IN (147 CM)
STACK WEIGHT	N/A
OVERALL WEIGHT	410 LB (186 KG)
SHIPPING WEIGHT	567 LB (257 KG)



51 IN (130 CM)	w	Ę
79 IN (201 CM)	L	7
46 IN (117 CM)	н	Ę
N/A	STACK WEIGHT	
426 LB (193 KG)	OVERALL WEIGHT	4
567 LB (257 KG)	SHIPPING WEIGHT	5



#### **INCLINE PRESS 9NP-L2003**

w	51 IN (130 CM)
L	76 IN (193 CM)
н	51 IN (130 CM)
STACK WEIGHT	N/A
OVERALL WEIGHT	413 LB (187 KG)
SHIPPING WEIGHT	556 LB (252 KG)



#### HIGH ROW 9NP-L3005

w	51 IN (130 CM)
L	86 IN (218 CM)
Н	73 IN (185 CM)
STACK WEIGHT	N/A
OVERALL WEIGHT	443 LB (201 KG)
SHIPPING WEIGHT	582 LB (264 KG)







LOW ROW 9NP-L3004

w

L

н

STACK WEIGHT

**OVERALL WEIGHT** 

SHIPPING WEIGHT

w

#### **DECLINE PRESS 9NP-L2004**

W	58 IN (147 CM)
L	81 IN (206 CM)
Н	49 IN (124 CM)
STACK WEIGHT	N/A
OVERALL WEIGHT	503 LB (228 KG)
OVERALL WEIGHT	503 LB (228 KG) 670 LB (304 KG)

## **FEATURES**

- Stainless steel knurled grip
- Max capacity 270 LB (123 KG) per arm
- Starting resistance 25 LB (11 KG) per arm
- Unilateral and bilateral use
- Linear motion with user pre-stretch adjustment for optimal start position
- Spring loaded pop pins for pre-stretch • adjustments and to lock out the left and rights for bilateral use
- Pivot points to create leverage •
- Weight plates sold separately •

# PLATE LOADED

NAUTILUS

TRUSTED STRENGTH

It's no secret that working out with plates is one of the most effective ways to train and condition, but it's what you do with those weights that makes all the difference. Designed to make working out with plates as effective, rewarding and safe as possible, our Plate Loaded line occupies its own unique place in training and on your facility floor. With industry standard designs like our Hack Squat, we helped set the benchmark for traditional plate loaded machines. When it comes to innovation we've led the way with our 7 degree angled Smith Machine and the Freedom Rack<sup>™</sup>, which delivers the safety of a Smith Machine and the versatility of a Power Rack.





#### **A PERFECT** PARTNERSHIP

#### **TREND SETTING** INNOVATION



Throwdown Free Weights pair perfectly with Nautilus Strength products allowing you to get everything in one place. You can even find free weight sets crafted specifically for popular Nautilus Benches & Racks, Leverage and Plate Loaded products.

The Nautilus Glute Drive safely and smartly isolates your glutes, building power through a strong hip bridge motion, creating sexy glutes, improved hip and core stability. The Glute Drive gives you the full benefits of the hip thrust exercise, simply, safely, and with good form. A comfortable padded belt secures the user to the back pad which supports the full length of the spine for added safety. Users can load up to four plates on each side, which gives the machine a max weight load of 360 LB.





#### PRODUCT **CUSTOMIZATION**



We know what it takes to build an authentic, meaningful brand experience. Our customization program is the perfect way to leverage your personal brand and make a strong first impression. Get Plate Loaded machines in a variety of custom frame color and upholstery options.

**SEE PAGE 113 FOR MORE DETAILS** 



### **GLUTE DRIVE NP-L1131**

The Nautilus Glute Drive safely and smartly isolates your glutes, building power through a strong hip bridge motion, creating sexy glutes, improved hip and core stability. The Glute Drive gives you the full benefits of the hip thrust exercise, simply, safely, and with good form. A comfortable padded belt secures the user to the back pad which supports the full length of the spine for added safety. Users can load up to four plates on each side, which gives the machine a max weight load of 360 LB.

WIDTH	60 IN (152.5 CM)
LENGTH	62 IN (157.5 CM)
HEIGHT	35 IN (89 CM)
OVERALL WEIGHT	252 LB (114 KG)
SHIPPING WEIGHT	305 LB (138 KG)





#### **ANGLED LEG PRESS NP-L1141**

w	72 IN (182 CM)
L	90 IN (229 CM)
н	58 IN (147 CM)
STACK WEIGHT	N/A
OVERALL WEIGHT	569 LB (258 KG)
SHIPPING WEIGHT	651 LB (295 KG)





#### SMITH MACHINE NP-I 8500

SIVILLE MACHINE INF-LOSUU	
w	89 IN (226 CM)
L	67 IN (170 CM)
Н	82 IN (208 CM)
STACK WEIGHT	N/A
OVERALL WEIGHT	648 LB (294 KG)
SHIPPING WEIGHT	794 LB (360 KG)

#### н STACK WEIGHT OVERALL WEIGHT SHIPPING WEIGHT

w L

#### FREEDOM RACK<sup>®</sup> NP-L8507

	75 IN (191 CM)
	83 IN (211 CM)
	90 IN (229 CM)
•	N/A
Т	655 LB (297 KG)
Т	829 LB (376 KG)



#### HACK SQUAT NP-L1130

w	72 IN (182 CM)
L	93 IN (236 CM)
н	47 IN (119 CM)
STACK WEIGHT	N/A
OVERALL WEIGHT	446 LB (202 KG)
SHIPPING WEIGHT	604 LB (274 KG)





27	7 IN (69 CM)
58	IN (147 CM)
37	7 IN (94 CM)
	N/A
<b>r</b> 17	0 LB (77 KG)
<b>T</b> 20	3 LB (92 KG)



#### **INCLINE LEVER ROW NP-L3140**

w	34 IN (86 CM)
L	72 IN (183 CM)
н	49 IN (124 CM)
STACK WEIGHT	N/A
OVERALL WEIGHT	214 LB (97 KG)
SHIPPING WEIGHT	252 LB (114 KG)



NAUTILUS

TRUSTED STRENGTH

Sometimes you have space for multiple pieces of equipment and sometimes you don't. That is exactly why our multi-stations are a great option when you're still looking for the total workout experience and commercial feel while needing to maximize space.

Each of our multi-stations have the smallest possible footprint, while combining the most essential elements from our strength lines. Add in great features like swiveling pulleys on the Lat Pull Down, Low Row and Triceps Press and fully adjustable pulleys on the Cable Crossover System, and you have an economical, space-saving equipment solution that doesn't look, feel or train like one.



### LOCK N LOAD® WEIGHT SELECTION SYSTEM

100 <sup>b</sup>	]	100%
120 <sup>b</sup>		120 <sup>b</sup>
140 <sup>b</sup>		140%
160 <sup>b</sup>	— i	160*
180 <sup>th</sup>		180%
200 <sup>th</sup>		200
220 <sup>b</sup>	- i	220*
LEU	-	

Nautilus selectorized strength has some of the most innovative and easy to use weight selection systems ever. Lock N Load<sup>®</sup> removes the need for pins, which can easily be lost or broken, meaning fewer maintenance headaches. Members will love the intuitive weight adjustment, which is as simple as flipping a switch.



### PRODUCT CUSTOMIZATION



We know what it takes to build an authentic, meaningful brand experience. Our customization program is the perfect way to leverage your personal brand and make a strong first impression. Get Nautilus Multi-Stations with in a variety of custom frame color and upholstery options.

SEE PAGE 113 FOR MORE DETAILS



	JULAN
w	
L	
н	
STACK WEIGHT	LAT PULL DOV 231 LB (105
OVERALL WEIGHT	
SHIPPING WEIGHT	



#### **4 STATION 9NP-M9601**

P	

W	75 IN (190 CM)
L	152 IN (387 CM)
н	94 IN (239 CM)
STACK WEIGHT	LAT PULL DOWN/LOW ROW 297 LB (135 KG) TRICEPS PRESS 231 LB (105 KG) CROSS OVER 115.5 LB (52.5 KG)
OVERALL WEIGHT	1689 LB (766 KG)
SHIPPING WEIGHT	1916 LB (869 KG)

#### w 158 IN (401 CM)

CABLE CROSS OVER 9NP-M9201

34 IN (86 CM)
91 IN ( (230 CM)
2 X 115.5 LB (2 X 52.2 KG)
1010 LB (458 KG)
1025 LB (465 KG)



#### **5 STATION 9NP-M9605**

w	200 IN (508 CM)
L	152 IN (387 CM)
Н	94 IN (239 CM)
STACK WEIGHT	LAT PULL DOWN/LOW ROW 297 LB (135 KG) TRICEPS PRESS 231 LB (105 KG) CROSS OVER 2 X 115.5 LB (2 X 52.5 KG)
OVERALL WEIGHT	2350 LB (1066 KG)
SHIPPING WEIGHT	2556 LB (1160 KG)

	14 SIAII
w	
L	
н	
STACK WEIGHT	LAT PULL DOV 231 LB (105
OVERALL WEIGHT	
SHIPPING WEIGHT	

#### 9 STATION 9NP-M9619

240 IN (609 CM)

152 IN (387 CM)

94 IN (239 CM)

WN/LOW ROW 297 LB (135 KG) TRICEPS PRESS 5 KG) CROSS OVER 2 X 115.5 LB (2 X 52.5 KG)

> 3690 LB (1673 KG) 3980 LB (1806 KG)

395 IN (1003 CM) 152 IN (387 CM) 94 IN (239 CM)

WN/LOW ROW 297 LB (135 KG) TRICEPS PRESS 5 KG) CROSS OVER 2 X 115.5 LB (2 X 52.5 KG)

> 5565 LB (2524 KG) 6010 LB (2726 KG)

# **BENCHES**

NAUTILUS

TRUSTED STRENGTH

From Olympic benches that can be customized with or without weight storage to our one-of-a-kind abdominal and back extension benches, we've raised the bar for both aesthetics and function. Our benches flow seamlessly with our other products so you will notice a family look and feel as you position your free weights along side our other strength lines. Our benches don't just look strong, they exceed industry requirements in all respects.




#### THOUGHTFUL DESIGN

#### **A PERFECT** PARTNERSHIP



Nautilus Benches have been designed not only for eye catching aesthetics but to also withstand the wear and tear of constant use. Featuring molded urethane bar holders for quiet and safe bar placement, benches with integrated grips and wheels for easy transport and all with rubber feet for floor protection.



Throwdown Free Weights pair perfectly with Nautilus Strength products allowing you to get everything in one place. You can even find free weight sets crafted specifically for popular Nautilus Benches & Racks, Leverage and Plate Loaded products.



#### PRODUCT **CUSTOMIZATION**



We know what it takes to build an authentic, meaningful brand experience. Our customization program is the perfect way to leverage your personal brand and make a strong first impression. Get Nautilus Benches with in a variety of custom frame color and upholstery options.

**SEE PAGE 113 FOR MORE DETAILS** 



#### **INCLINE BENCH PRESS 9NP-B7203** w 51 IN (130 CM) L 59 IN (150 CM) н 59 IN (150 CM) OVERALL WEIGHT 185 LB (84 KG) OVERALL WEIGHT SHIPPING WEIGHT 210 LB (95 KG) SHIPPING WEIGHT





w

1

н

w	29 IN (114 CM)
L	45 IN (114 CM)
н	48 IN (122 CM)
OVERALL WEIGHT	148 LB (67 KG)
SHIPPING WEIGHT	179 LB (81 KG)



#### PULL-UP/DIP/LEG RAISE 9NP-B7511

w	48 IN (122 CM)
L	61 IN (155 CM)
н	90 IN (229 CM)
OVERALL WEIGHT	335 LB (152 KG)
SHIPPING WEIGHT	370 LB (168 KG)



#### **ADJUSTABLE ABDOMINAL BENCH** 0ND-87510

9NP-B/510	
w	35 IN (89 CM)
L	55 IN (140 CM)
н	45 IN (114 CM)
OVERALL WEIGHT	159 LB (72 KG)
SHIPPING WEIGHT	176 LB (80 KG)
OVERALL WEIGHT	159 LB (72 KG)



#### **STANDING PREACHER CURL** 9NP-B7515 30 IN (76 CM) w

L	39 IN (99 CM)
н	45 IN (114 CM)
OVERALL WEIGHT	174 LB (79 KG)
SHIPPING WEIGHT	190 LB (86 KG)



#### ADJUSTABLE INCLINE BENCH 9NP-B7523

W         27 IN (69 CM)           L         56 IN (142 CM)           H         39 IN (99 CM)
H 39 IN (99 CM)
OVERALL WEIGHT 113 LB (51 KG)
SHIPPING WEIGHT 143 LB (65 KG)



w	74 IN (188 CM)
L	65 IN (165 CM)
н	60 IN (152 CM)
OVERALL WEIGHT	269 LB (122 KG)
SHIPPING WEIGHT	320 LB (145 KG)



### MILITARY PRESS 9NP-B7205

w	74 IN (188 CM)
L	65 IN (165 CM)
н	60 IN (152 CM)
OVERALL WEIGHT	269 LB (122 KG)
SHIPPING WEIGHT	320 LB (145 KG)



w	27 IN (69 CM)
L	55 IN (140 CM)
Н	16.5 IN (42 CM)
OVERALL WEIGHT	117 LB (53 KG)
SHIPPING WEIGHT	128 LB (58 KG)



#### ADJUSTABLE DECLINE BENCH 9NP-B7508

9NF-D/300	
w	34 IN (86 CM)
L	53 IN (135 CM)
н	31 IN (79 CM)
OVERALL WEIGHT	155 LB (70 KG)
SHIPPING WEIGHT	181 LB (82 KG)



#### UTILITY BENCH 9NP-B7516

w	27 IN (69 CM)
L	34 IN (86 CM)
Н	38 IN (97 CM)
OVERALL WEIGHT	71 LB (32 KG)
SHIPPING WEIGHT	79 LB (36 KG)



w	27 IN (69 CM)
L	34 IN (86 CM)
Н	38 IN (97 CM)
OVERALL WEIGHT	71 LB (32 KG)
SHIPPING WEIGHT	79 LB (36 KG)



FLAT BENCH 9NP-B7507

27 IN (69 CM)

55 IN (140 CM)

20 IN (51 CM)

77 LB (35 KG)

86 LB (39 KG)

w

L

н

OVERALL WEIGHT

SHIPPING WEIGHT

#### STOOL 9NP-B7521

w	31 IN (79 CM)
L	27 IN (68 CM)
н	17 IN (44 CM)
OVERALL WEIGHT	27 LB (12 KG)
SHIPPING WEIGHT	38 LB (17 KG)

L	39 IN (99 CM)
н	45 IN (114 CM)
OVERALL WEIGHT	174 LB (79 KG)
SHIPPING WEIGHT	190 LB (86 KG)

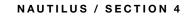
#### **DECLINE BENCH PRESS 9NP-B7204**

w	50 IN (127 CM)
L	70 IN (178 CM)
Н	49 IN ( 124 CM)
OVERALL WEIGHT	177 LB (80 KG)
SHIPPING WEIGHT	199 LB (90 KG)



#### ADJUSTABLE BACK EXTENSION 9NP-B7514

9INF-D/514		
w	34 IN (86 CM)	
L	53 IN (135 CM)	
н	31 IN (79 CM)	
OVERALL WEIGHT	157 LB (71 KG)	
SHIPPING WEIGHT	190 LB (86 KG)	



#### 2023 | CORE HEALTH & FITNESS



#### LEG RAISE/DIP 9NP-B7517

28 IN (71 CM)
61 IN (155 CM)
66 IN (168 CM)
267 LB (121 KG)
311 LB (141 KG)



#### **OLYMPIC BENCH PRESS 9NP-B7202**

w	65 IN (165 CM)
L	73 IN (185 CM)
н	49 IN (124 CM)
OVERALL WEIGHT	115 LB (52 KG)
SHIPPING WEIGHT	139 LB (63 KG)

#### **DIP STATION 9NP-B7518**



#### PREACHER CURL 9NP-B7509

w	30 IN (76 CM)
L	43 IN (109 CM)
н	40 IN (102 CM)
OVERALL WEIGHT	163 LB (74 KG)
SHIPPING WEIGHT	181 LB (82 KG)





#### GLUTE HAM 9NP-B7522

w	43 IN (110 CM)
L	72 IN (182 CM)
н	48 IN (122 CM)
OVERALL WEIGHT	188 LB (85 KG)
SHIPPING WEIGHT	223 LB (101 KG)



Stretching is a vital step in the warm up or cool down of every workout. The Nautilus Stretch Bench helps members prepare themselves for a strong and productive workout. It helps prevent injury and leaves the user feeling flexible and ready pre and post workout. The Stretch Bench is lightweight, with a small footprint, ideal for any space in your facility. Plus, our benches and racks don't just look strong, they exceed industry requirements in all respects.

PRODUCT DIMENSIONS		
WIDTH	28 IN (71 CM)	
LENGTH	52 IN (132 CM)	
HEIGHT	36 IN (91 CM)	
OVERALL WEIGHT	60 LB (27 KG)	
SHIPPING WEIGHT	80 LB (36 KG)	



# FEATURES

- Foot pedals for stability
- Integrated rubber grips for multiple hand positions and supports both single & dual hand stretches
- Padded-woven strap handles
- Floor protection and leveling feet standard \_\_\_\_\_\_
- Optional bolt-down kit included

RACKS

NAUTILUS

From racks that can be customized with or without weight storage to our revolutionary SVA Platforms, we've raised the bar for both form and function. Our racks flow seamlessly with our other products so you will notice a family look and feel as you position your free weights along side our other strength lines. Our racks don't just look strong, they exceed industry requirements in all respects.



#### THOUGHTFUL DESIGN






Nautilus Benches have been designed not only for eye catching aesthetics but to also withstand the wear and tear of constant use. Featuring molded urethane bar holders for quiet and safe bar placement, benches with integrated grips and wheels for easy transport and all with rubber feet for floor protection.

The new Nautilus dampening platform featuring a sustainable bamboo floor was developed as a way to reduce sound and vibration caused when users drop barbells when performing Olympic and power lifting. It uses a proprietary blend of materials designed to absorb the force of the barbell. These absorption characteristics not only cut down on sound and vibration, they also reduce bar bounce.









Bamboo is a highly sustainable crop which requires no fertilizer, pesticides or chemicals. It's natural cultivation does not harm the environment. Bamboo is extremely strong while remaining a light weight building material.

#### PRODUCT **CUSTOMIZATION**



We know what it takes to build an authentic, meaningful brand experience. Our customization program is the perfect way to leverage your personal brand and make a strong first impression. Get Nautilus platforms and racks with in a variety of custom frame color and branding options.

**SEE PAGE 113 FOR MORE DETAILS** 

#### **OUT PERFORMING** THE COMPETITION

The new Nautilus dampening platform featuring a sustainable bamboo floor was developed as a way to reduce sound and vibration caused when users drop barbells when performing Olympic and power lifting. It uses a proprietary blend of materials designed to absorb the force of the barbell. These absorption characteristics not only cut down on sound and vibration, they also reduce bar bounce.

WIDTH

LENGTH

HEIGHT

(BOXED)

SHIPPING WEIGHT

**SVA PLATFORM BAMBOO II** 9-HDP6D-BB2

OVERALL WEIGHT 943 LB (428 KG)

95 in (241 cm)

141 in (358 cm)

989 LB (449 KG)

4 in (10 cm)










₩£	



#### **STAND ALONE SVA PLATFORM** BAMBOO II 9-HDP6D-BB2-SA WIDTH 95 in (241 cm) LENGTH 77 in (196 cm) HEIGHT 4 in (10 cm) OVERALL WEIGHT 642 LB (292 KG) SHIPPING WEIGHT 716 LB (325 KG)

3-11D1 0-DD2	
WIDTH	95 in (241 cm)
LENGTH	141 in (358 cm)
HEIGHT	3 in (8 cm)
OVERALL WEIGHT	751 LB (341 KG)
SHIPPING WEIGHT	884 LB (401 KG)





#### 4' BAMBOO SVA WITH HALF RACK 9-HDP4D-BB2-SA

WIDTH	95 in (241 cm)	WIDTH	95 in (241 cm)	WIDTH	95 in (241 cm)
LENGTH	117 in (297 cm)	LENGTH	53 in (135 cm)	LENGTH	143 in (363 cm)
HEIGHT	4 in (10 cm)	HEIGHT	4 in (10 cm)	HEIGHT	89 in (226 cm)
OVERALL WEIGHT	589 LB (267 KG)	OVERALL WEIGHT	408 LB (185 KG)	OVERALL WEIGHT	1276 LB (579 KG)
SHIPPING WEIGHT	620 LB (281KG)	SHIPPING WEIGHT	437 LB (198 KG)	SHIPPING WEIGHT	1576 LB (715 KG)





NAUTILUS / SECTION 4

#### HD SVA PLATFORM 6', LF HALF RACK 9-HDD6D-I FHR

9-00-00-LF00		_
VIDTH	95 in (241 cm)	N
ENGTH	115 in (292 cm)	L
IEIGHT	4 in (10 cm)	н
VERALL WEIGHT	751 LB (341 KG)	0
HIPPING WEIGHT	825 LB (375 KG)	s





VIDTH ENGTH EIGHT VERALL WEIGHT HIPPING WEIGHT

Bamboo is a highly sustainable crop vhich requires no fertilizer, pesticides or micals. It's natural cultivation does ot harm the environment. Bamboo is extremely strong while remaining a light reight building material.

HAR SUSTAINABILITY



\*Platform shown with Half Rack HDHR2

#### 6' NAUTILUS BAMBOO PLATFORM II 9-HDP6-BB2

\*Platform shown with Half Rack HDHR2

#### NAUTILUS 4' BAMBOO SVA PLATFORM

#### 9-HDP4-BB2

### HDHR2

72 in (183 cm)
63 in (160 cm)
97 in (246 cm)
512 LB (232 KG)
560 LB (254 KG)





\*Platform shown with Half Rack HDHR2

#### 4' NAUTILUS BAMBOO PLATFORM II 9-HDP4-BB2

WIDTH	95 in (241 cm)
LENGTH	115 in (292 cm)
HEIGHT	3 in (8 cm)
OVERALL WEIGHT	655 LB (297 KG)
SHIPPING WEIGHT	690 LB (313KG)



#### POWER CAGE SVA COMBO 9NP-R8005, 9-HDP6D-BB2, 731-9082-KT, 731-9092-KT



#### SQUAT RACK NP-R8008

WIDTH	80 in (203 cm)
LENGTH	71 in (180 cm)
HEIGHT	79 in (201 cm)
OVERALL WEIGHT	445 LB (202 KG)
SHIPPING WEIGHT	476 LB (216 KG)



#### **POWER CAGE** NP-R8005

WIDTH	63 in (160 cm)
LENGTH	74 in (188 cm)
HEIGHT	89 in (226 cm)
OVERALL WEIGHT	525 LB (238 KG)
SHIPPING WEIGHT	692 LB (314 KG)



**2-SIDED OLYMPIC WEIGHT TREE** 

NP-R7512	
WIDTH         27 in (69 cm)	
LENGTH	35 in (89 cm)
HEIGHT 40 in (102 cm)	

86 LB (39 KG)

99 LB (45 KG)

OVERALL WEIGHT

SHIPPING WEIGHT



#### **BARBELL RACK** NP-R8012

NF-NOV12	
WIDTH	36 in (91 cm)
LENGTH	38 in (97 cm)
HEIGHT	53 in (135 cm)
OVERALL WEIGHT	159 LB (72 KG)
SHIPPING WEIGHT	179 LB (81 KG)



#### ACCESSORY RACK NP-R8013

WIDTH	28 in (71 cm)
LENGTH	35 in (89 cm)
HEIGHT	51 in (130 cm)
OVERALL WEIGHT	141 LB (64 KG)
SHIPPING WEIGHT	161 LB (73 KG)



#### **4-SIDED OLYMPIC WEIGHT TREE** NP-R7513

WIDTH	28 in (71 cm)
LENGTH	28 in (71 cm)
HEIGHT	46 in (117 cm)
OVERALL WEIGHT	135 LB (61 KG)
SHIPPING WEIGHT	161 LB (73 KG)



#### **BEAUTY BELL RACK** NP-R8014

WIDTH	32 in (81 cm)	
LENGTH	40 in (102 cm)	
HEIGHT	40 in (102 cm)	
OVERALL WEIGHT	132 LB (60 KG)	
SHIPPING WEIGHT	141 LB (64 KG)	

# **MAKE A STRONGER** IMPRESSION

LOGO

Brand is everything. And now, you can make an even longer lasting impression with customized strength equipment in your facility. With custom colored frames, upholstery and even your logo (on select equipment) you can enhance your brand. Put your best foot forward with Nautilus custom strength equipment.



0Gr



#### SINGLE DUMBBELL RACK NP-R8009

WIDTH	90 in (229 cm)		
LENGTH	28 in (71 cm)		
HEIGHT	26 in (66 cm)		
OVERALL WEIGHT	155 LB (70 KG)		
SHIPPING WEIGHT	181 LB (82 KG)		



#### **DOUBLE DUMBBELL RACK** ND D0010

NP-R8010			
VIDTH	90 in (229 cm)		
ENGTH	38 in (97 cm)		
IEIGHT	26 in (66 cm)		
OVERALL WEIGHT	240 LB (109 KG)		
SHIPPING WEIGHT	270 LB (122 KG)		



#### **TRIPLE DUMBBELL RACK** NP-R8011

WIDTH	90 in (229 cm)	
LENGTH	38 in (97 cm)	
HEIGHT	39 in (99 cm)	
OVERALL WEIGHT	364 LB (165 KG)	
SHIPPING WEIGHT	386 LB (175 KG)	

#### 2023 | CORE HEALTH & FITNESS

#### NAUTILUS / SECTION 4







Rooted in cardio, Star Trac has grown to innovate products that keep people moving and create lifelong health and fitness habits. As we focus on intuitive designs and reliability, we go the distance to provide fitness solutions for the best workout experiences. With dynamic technology and OpenHub connectivity, Star Trac offerings compliment all fitness programs.

# **SECTION 5**



# MADE TO PERFORM

### WHAT WE'RE KNOWN FOR

The brand used by enthusiasts Great for tracking Makes products that are fun to use A reputable, trustworthy company



# **10 SERIES**

STAR TRAC®







#### FreeRunner<sup>™</sup> 10TRx

- Revolutionary new patented HexDeck technology features an aluminum running deck, supported by a proprietary, hexagonal polymer suspension system that creates a treadmill with unprecedented cushion and responsiveness
- 20% max incline | 15 mph (24 kmh) max speed
- Star Trac's popular personal fan for comfort
- ٠ Integrated USB port provides charging capability for user devices
- User weight capacity of 500 lb (227 KG) ٠
- Contact and telemetry heart rate ٠
- 11" (27.9 cm) step-up height



#### CONSOLES AND PVS





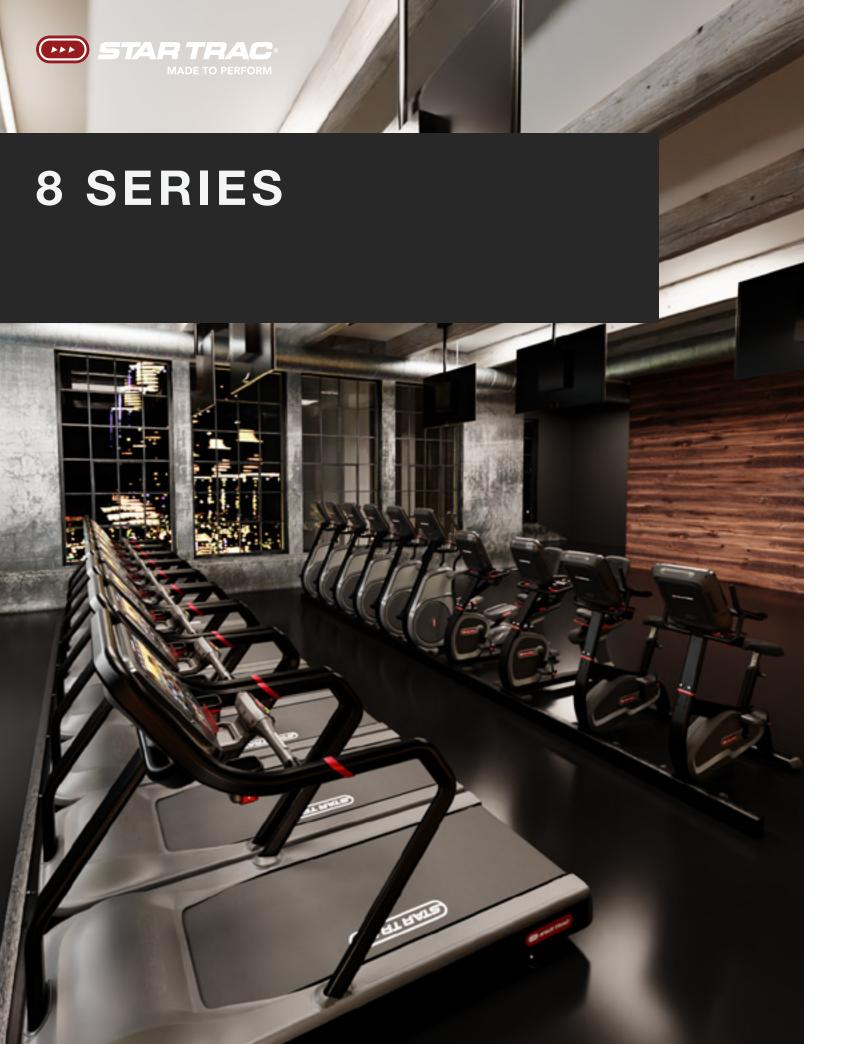
**Overall Weight** 494 lb (224 KG)

Width 35" (88 cm)

Length 81" (207 cm)

Height 60" (160 cm)

**Running Surface** 60" x 22" (152 x 55 cm)



### **BUILT FOR QUALITY AND PERFORMANCE**

#### MANAGEMENT SOLUTIONS



The Star Trac 8 Series line was built to give you the quality and performance you expect from high-end machines with user focused features like dual personal fans, a hot bar with heart rate monitoring and Soft Trac® technology. For a premium experience pair any 8 Series machine with the OpenHub console which provides entertainment, fitness tracking and asset management solutions that will offer a complete fitness experience to facility owners and their members.



ECOFIT<sup>®</sup> asset management solutions let you see beyond the basics of which machines are most used – you'll get insights that show you if you should rotate machine placements to improve maintenance scheduling, identify and plan preventative maintenance to ensure equipment is available to members and much more.

SEE PAGE 137 FOR MORE PARTNER SOLUTIONS



#### **OPENHUB™** CONSOLE



The 15"/19" Capacitive Touch **OpenHub Console offers** a premium user interface design, Star Trac 20 HIIT Programming, RunTV and web-based media access for news, entertainment and workout motivation. With standard features like HDMI streaming, Bluetooth connectivity and TV tuner options, this is a display that has something for every user.

#### SEE PAGES 132-137 FOR MORE CONSOLE DETAILS

#### **Treadmill** 8TRx

- Soft Trac<sup>®</sup> triple cell cushioning system provides maximum shock absorption making the entire deck a sweet spot
- 20% max incline | 15 mph (24 kmh) max speed ٠
- Star Trac's popular personal fan for comfort
- Integrated USB port provides charging capability for user devices ٠

• Soft Trac<sup>®</sup> triple cell cushioning system provides maximum shock

Integrated USB port provides charging capability for user devices

MyStride™ technology in the VersaStrider allows users to vary stride

Level control buttons are integrated into movement arms - adjust level

Integrated movement wheel at rear of machine allows one person to

Integrated USB port provides charging capability for user devices

Movement arms follow a converging path of motion that closely follows

length dynamically - no buttons to push, just stride

easily maneuver the unit for placement or service

15% max incline | 12.5 mph (20 kmh) max speed

Star Trac's popular personal fan for comfort

User weight capacity of 500 lb (227 KG)

Contact and telemetry heart rate

VersaStrider<sup>™</sup> 8VS

without letting go of handles

the human body's natural movement

10" - 32" (25 - 81 cm) stride length

User weight capacity 400 lb (181 KG)

Contact and telemetry heart rate

Star Trac's popular personal fan for comfort

• 9" (23 cm) step-up height

- User weight capacity of 500 lb (227 KG) ٠
- Contact and telemetry heart rate ٠
- 10" (25.4 cm) step-up height ٠

**Treadmill** 8TR

absorption

٠

٠

٠

.

٠

٠

٠

٠

٠

٠



**Overall Weight** 388 lb (176 KG)

> Width 36" (91 cm)

Lenath 85" (215 cm)

Height 63" (152 cm)

Running Surface 60" x 22" (152 x 55 cm)

# **Overall Weight** 425 lb (193 KG) 32" (81 cm)

Length 81" (206 cm)

Width

Height

63" (160 cm) **Running Surface** 

60" x 22" (152 x 55 cm)

#### **Overall Weight** 586 lb (266 KG)

Width 35" (89 cm)

Length 89" (226 cm)

Height 69" (175 cm)

### **Rear Drive Elliptical 8RDE**

- Ergonomic hand grips offer multiple hand positions and heart rate detection
- Articulating foot pads create a very comfortable and natural stride ٠ pattern
- Soft Trac<sup>®</sup> pedals provide ultimate shock-absorbing comfort throughout ٠ the entire workout
- 18" (47 cm) stride length ٠
- Star Trac's popular personal fan for comfort
- ٠ Integrated USB port provides charging capability for user devices
- User weight capacity 400 LB (181KG) ٠
- Contact and telemetry heart rate ٠

#### **Upright Bike 8UB**

- Dual platform pedals with ratcheting straps provide user with option for secure hold or strap-free platform workout
- Easy-up seat adjust for simple seat position changes
- ٠ Morse Taper bottom bracket and pedal system for extreme durability
- Star Trac's popular personal fan for comfort
- Integrated USB port provides charging capability for user devices ٠
- User weight capacity 350 lb (159 KG)
- Contact and telemetry heart rate

### **Recumbent Bike 8RB**

- ٠ Dual platform pedals with ratcheting straps provide user with option for secure hold or strap-free platform workout
- Contoured backrest for increased airflow and comfort
- Armrests alleviate tension in the shoulders and allow for a more relaxed ٠ posture
- Morse Taper bottom bracket and pedal system for extreme durability ٠
- Star Trac's popular personal fan for comfort ٠
- Integrated USB port provides charging capability for user devices
- User weight capacity 350 lb (159 KG)
- Contact and telemetry heart rate

#### **Cross Trainer 8CT**

- Efficient footprint and approachable, stable platform with minimal stepup height for easy access from all angles
- Soft Trac<sup>®</sup> pedals provide ultimate shock-absorbing comfort throughout the entire workout
- 18" (47 cm) stride length ٠
- ٠ Star Trac's popular personal fan for comfort
- Integrated USB port provides charging capability for user devices ٠
- User weight capacity 400 LB (181KG)
- Contact and telemetry heart rate ٠



**Overall Weight** 337 lb (153 KG)

> Width 30" (76 cm)

Length 76" (193 cm)

Height 72" (182 cm)



8TR LCD

**PVS** 





**Overall Weight** 400 LB (181KG)

Width 36" (91 cm)

Length 86" (218.44 cm)

> Heiaht 73" (185 in)

**Overall Weight** 141 lb (64 KG)

Width 23" (58 cm)

Length 46" (117 cm)

Height 63" (160 cm)



**Overall Weight** 185 lb (84 KG)

Width 28" (71 cm)

Length 65" (164 cm)

Heiaht 60" (151 cm)

#### CONSOLES AND PVS



LCD



EMBEDDED






# Virtual Bike COMING IN 2023.

# 4 SERIES

STAR TRAC

MADE TO PERFORM

....



#### COMPLETE LINE OF CARDIO EQUIPMENT

#### MANAGEMENT SOLUTIONS



The 4 Series cardio line from Star Trac is the perfect solution for the hospitality and multi family housing markets. With premium full color flat panel displays, quick select adjustment keys, and optional personal viewing screen, the 4 Series provides smaller facilities with the look and performance of a full commercial product. ECOFIT® asset management solutions let you see beyond the basics of which machines are most used – you'll get insights that show you if you should rotate machine placements to improve maintenance scheduling, identify and plan preventative maintenance to ensure equipment is available to members and much more.

SEE PAGE 137 F Solutions





### CONSOLES FOR EVERY BUDGET



The 4 Series cardio line of products offer three console options; 4 Series 15" Capacitive Touch, 4 Series 10" Touch or 4 Series 10". With so many options you're sure to find the right solution for your space.

SEE PAGES 132-137 FOR MORE CONSOLE DETAILS

SEE PAGE 137 FOR MORE PARTNER

#### **Treadmill** 4TR

- 15% max incline | 12.5 mph (20 kmh) max speed
- Choose between 4 Series 15" Embedded, 10" Touchscreen or 10" LCD • versions of the new OpenHub™ family of consoles
- Star Trac's popular personal fan for comfort
- Integrated USB port provides charging capability for user devices •
- User weight capacity of 450 lb (205 KG) •
- Contact and telemetry heart rate •
- 7" (17.7 cm) step-up height



**Overall Weight** 399 lb (181 KG)

Width 32 in (81 cm)

Length 81" (206 cm)

Height 60 in (152 cm)

Running Surface 60" x 22" (152 cm x 55 cm)

**Overall Weight** 

273 lb (124 KG)

Width

30 in (76 cm)

Length

76 in (193 cm)

Height 72 in (183 cm)



LCD

### **Cross Trainer** 4CT

- Efficient footprint and approachable, stable platform with minimal stepup height for easy access from all angles
- Soft Trac® pedals provide ultimate shock-absorbing comfort throughout ٠ the entire workout
- 20" (51 cm) stride length •
- Choose between 4 Series 15" Embedded, 10" Touchscreen or 10" LCD versions of the new OpenHub™ family of consoles
- Star Trac's popular personal fan for comfort •
- Integrated USB port provides charging capability for user devices
- User weight capacity 450 LB (204 KG) •
- Contact and telemetry heart rate •



### **Recumbent Bike** 4RB

- Walk-through design and intuitive wrap-around seat adjust allow users to access and change seat position with ease
- Choose between 4 Series 15" Embedded, 10" Touchscreen or 10" LCD ٠ versions of the new OpenHub™ family of consoles
- Star Trac's popular personal fan for comfort •
- Integrated USB port provides charging capability for user devices •
- User weight capacity 450 LB (204 KG)
- Contact and telemetry heart rate



**Overall Weight** 186 lb (84 KG)

Width 23" (59 cm)

Length 68" (172 cm)

Height 54" (137 cm)

#### **Upright Bike 4UB**

- Choose between 4 Series 15" Embedded, 10" Touchscreen or 10" LCD versions of the new OpenHub™ family of consoles
- Star Trac's popular personal fan for comfort
- Integrated USB port provides charging capability for user devices
- User weight capacity 450 LB (204 KG) •
- Contact and telemetry heart rate



**Overall Weight** 132 lb (60 KG)

Width 23" (58 cm)

Length 46" (117 cm)

Height 57" (145 cm)



#### **CONSOLES AND PVS**





#### **STAR TRAC** MADE TO PERFORM

# **S SERIES**



#### **BEAUTIFUL DESIGN EXCEPTIONAL VALUE**

# **SCREEN (PVS)**



Featuring all of Star Trac's popular user-focused features like adjustable personal fans, easy-up and wrap-around seat adjusts and dual-platform pedals, the S Series gives you many of the features you'd never expect to find for the price. And then it goes beyond with components like our large LED display with oversized buttons and text, providing the easiest and most intuitive operation available.

All of our S-Series cardio products are pre-wired to accept an add-on 15.6" HD Personal Viewing Screen. The PVS mounts seamlessly to the product, and an integrated control keypad inserts into the front of the cardio display for easy control.



# **PERSONAL VIEWING**



### MANAGEMENT SOLUTIONS



ECOFIT<sup>®</sup> asset management solutions let you see beyond the basics of which machines are most used – you'll get insights that show you if you should rotate machine placements to improve maintenance scheduling, identify and plan preventative maintenance to ensure equipment is available to members and much more.

**SEE PAGE 137 FOR MORE PARTNER** SOLUTIONS

### **Treadmill** STRc

- Soft Trac® triple cell cushioning system provides maximum shock • absorption making the entire deck a sweet spot
- 15% max incline | 12.5 mph (20 kmh) max speed ٠
- Star Trac's popular personal fan for comfort
- User weight capacity of 500 lb (227 KG) ٠
- Contact and telemetry heart rate
- ٠ 7" (17.7 cm) step-up height



**Overall Weight** 381 lb (173 KG)

Width

32" (81 cm)

Length 81" (206 cm)

Height 58" (147 cm)

#### **Running Surface** 60" x 22"

(152 cm x 55 cm)

#### **Overall Weight** 370 lb (168 KG)

Width 32" (81 cm)

Length 81" (206 cm)

Height 55" (140 cm)

**Running Surface** 60" x 22" (152 x 55 cm)

**Overall Weight** 337 lb (153 KG)

Width

Length

Height

### **Recumbent Bike SRBx**

- Walk-through design and intuitive wrap-around seat adjust allow users to access and change seat position with ease
- Dual platform pedals with ratcheting straps provide user with option for • secure hold or strap-free platform workout
- Armrests alleviate tension in the shoulders and allow for a more relaxed posture ٠
  - Wrap-around seat adjust provides an intuitive handle for simple seat position changes
- ٠ Morse Taper bottom bracket and pedal system
- ٠ Star Trac's popular personal fan for comfort
- User weight capacity 350 lb (159 KG) ٠
- Contact and telemetry heart rate •

### **Treadmill STRx**

- Soft Trac<sup>®</sup> triple cell cushioning system provides maximum shock absorption making the entire deck a sweet spot
- 15% max incline | 12.5 mph (20 kmh) max speed
- Star Trac's popular personal fan for comfort ٠
- User weight capacity 350 lb (159 KG) •
- Contact and telemetry heart rate

**Cross Trainer** SCTx

18" (47 cm) stride length

•

•

٠

٠

up height for easy access from all angles

Star Trac's popular personal fan for comfort

User weight capacity 350 lb (159 KG)

Contact and telemetry heart rate

٠ 7" (17.7 cm) step-up height





30" (76 cm)

76" (193 cm)

72" (183 cm)

### **Upright Bike** SUBx

Dual platform pedals with ratcheting straps provide user with option for ٠ secure hold or strap-free platform workout

• Efficient footprint and approachable, stable platform with minimal step-

- Easy-up seat adjust for simple seat position changes ٠
- Morse Taper bottom bracket and pedal system ٠
- Star Trac's popular personal fan for comfort ٠
- User weight capacity 350 lb (159 KG) ٠
- Contact and telemetry heart rate



#### **Overall Weight** 141 lb (64 KG)

Width 23" (58 cm)

Length 46" (117 cm)

Height 57" (145 cm)

2023 | CORE HEALTH & FITNESS





**Overall Weight** 185 lb (84 KG)

Width 26" (66 cm)

Length 66" (168 cm)

Height 53" (135 cm)

#### **CONSOLES AND PVS**



15.6" LED





# OPENHUB<sup>™</sup> CARDIO CONSOLES

When we set out to create the OpenHub display family, the objective was to provide the best technology solutions possible for our customers. As we began, a couple of simple insights surfaced: first, gym-goers carry their personal devices with them and they want to use them; and second, with the breadth of potential solutions technology can provide, there is no way a single company can be the expert in all of them.

These understandings shaped our philosophy: support personal device usage, and deliver world class technology solutions by partnering with Experts. The Star Trac and StairMaster OpenHub displays are the result.

In physical design, we made sure the displays have convenient and functional locations to place devices, capability to charge them, and connection options to integrate them into the workout experience. In hardware and software design, we created a completely open platform that includes a suite of connectivity options. Bluetooth, Wi-Fi, HDMI, NFC, RFID, ANT+, CSAFE – the OpenHub system can connect with expert partners in any way necessary to provide ideal solutions for our customers.

We utilize expert partners to provide solutions across the board: workout data tracking, interactive workout Apps, embedded TV tuners, IPTV, asset management, streaming media, wireless audio receivers, add-on PVS, and more.

Whatever you are looking for from technology, OpenHub is there to support you and your business. For now and into the future.

# CONNECTED PERFORMANCE

# **SECTION 6**



CONNECTED PERFORMANCE / SECTION 6



### ENTERTAINMENT **OPTIONS**

#### SET TOP BOX (STB) CONTROL

Connect to IPTV, satellite or cable services with our STB Ready embedded cardio screens. The connection is seamless and user control of channel and volume is handled via integrated controls on the display. No add-on keypads required. Any STB in the world. Simple.

#### LEADERBOARD CONNECTIVITY

Get visual feedback, coordinate engaging competitions and motivate members by connecting OpenHub to leaderboard systems.

#### WIRELESS AUDIO RECEIVER

Optional Integrated 800/900 MHz wireless receivers have worldwide system compatibility and provide audio from any ceiling or wall mounted TV. (Requires wireless audio transmitter)

#### ADD-ON PVS KIT

Our 8 and 10 Series LCD, 10" display units and all of our S Series cardio products are pre-wired to accept an addon 15.6" HD Personal Viewing Screen. The PVS mounts seamlessly to the product and 8/10 Series cardio includes an integrated control keypad inserted into the front of the cardio display for easy control.

### 8 AND 10 SERIES SPECIAL FEATURES

#### WEARABLE DEVICE CONNECTIVITY

NFC Technology in the OpenHub LCD and 15/19" consoles allow simple tap to pair connectivity with Apple Watch and Samsung Galaxy watches, for real-time data sharing.

#### QUICK KEY SELECTION

Quickly adjust speed and incline with the easy Quick Key selection on the 8-TRx and FreeRunner treadmill LCD displays. Members can quickly navigate the treadmill controls and adjust their workout with a row of large buttons on the display. This user-friendly feature allows for easy adjustment to the workout while in motion. The embedded OpenHub displays include a customizable Quick Key view for every type of equipment. .





#### ASSET MANAGEMENT

ECOFIT<sup>®</sup> asset management solutions let you see beyond the basics of which machines are most used - you'll get insights that show you if you should rotate machine placements to improve maintenance scheduling, identify and plan preventative maintenance to ensure equipment is available to members and much more.

#### PERSONAL DEVICE STREAMING

Our 15"/19" embedded console and our PVS add-on displays for 8 Series allows users to stream content from their personal device to the screen. Social Media, Streaming Media, users can enjoy all of their personal content on the big screen without the need to enter personal password information into a public device. This requires an HDMI connection to our integrated HDMI port using a cable appropriate for a user's personal device, be it Apple®, Android<sup>™</sup> or other. (Cables not included)

#### **HUB CAP - OPTIONAL TABLET HOLDER**

For viewing content on a personal device while exercising, we also offer an optional tablet holder that can be added to the top of any 8 or 10 Series LCD or 10" OpenHub<sup>™</sup> console. Able to hold tablets up to 10.1" diagonal screen size.



# **OPENHUB™** PROGRAMS

#### **EXCLUSIVE HIIT PROGRAMS**

OpenHub embedded consoles offer an exciting and innovative HIIT program developed by World Record Holder, Olympic Trials Qualifier and Master Instructor, Sonja Friend-Uhl. Interval training has been clinically proven to provide amazing benefits, such as reducing blood pressure, glucose sensitivity and body fat, while improving aerobic fitness and muscular power. A version of the program was created for each piece of cardio equipment, with time-efficient workouts that take only 20 minutes to complete and can be adjusted to work for any fitness level. Variations allow for hundreds of different workout combinations, keeping participants engaged as they progress through the ranks to higher effort levels. Get maximum benefits from your cardio workout with 90% less training volume and up to 67% less time commitment compared with other interval training protocols.

#### RUNTV

Available on Star Trac consoles, RunTV is an immersive fitness entertainment experience designed to help motivate you to get the most from your exercise. Gain access to a curated collection of virtual environments to run through and empowering videos to watch as you workout. Take on the Tour de France, watch videos on improving your technique, get inspired by stories of extraordinary human feats, or lose yourself in a feature film. Whatever you choose, RunTV will empower you on your journey.

### **OVERDRIVE TRAINING MODE**

An entirely new climbing experience – StairMaster 10G OverDrive simulates carrying and pushing a load while climbing stairs. Users choose either manual control or one of several pre-programmed interval workouts in the OverDrive Training Mode. Overdrive creates the toughest workout ever delivered on the cardio floor. Push to accelerate the steps and increase your work load, stop pushing to recover. The most demanding Stair-Master workout. Ever.

### LANDMARK CHALLENGE

The StairMaster Landmark Challenge lets you test yourself against various landmarks. See if you can climb the Eiffel Tower, the Empire State building, the Burj Khalifa, or one of many other landmarks selected from all over the globe.











Ε



### **CONSOLE FEATURES/AVAILABILITY**

	15"/19" EMBEDDED	10" TOUCH	LCD	
BLUETOOTH DATA TRACKING/ANT+				
APPLE GYMKIT AND SAMSUNG GALAXY WATCH CONNECTIVITY				
BLUETOOTH HR AND HEADPHONES				
USB CHARGING PORT				
WI-FI / ETHERNET				
PERSONAL DEVICE STREAMING VIA HDMI		0	0	
PERSONAL FAN				
TV TUNER (GLOBAL)				
ADD-ON PERSONAL VIEWING SCREEN		0	0	
IPTV / SET TOP BOX CONTROL	0	0	0	
800 / 900 MHZ RECEIVER		0	0	
FIRST PERSON VIDEOS (RUNTV)				
EXCLUSIVE HIIT PROGRAMS				
INTEGRATED SERVICE INDICATOR				
RFID	0			
EGYM COMPATIBLE	0			
ECOFIT ASSET MANAGEMENT	0	0	0	
CUSTOMIZABLE HOME PAGE GRAPHICS/LOGO				
CUSTOMIZABLE USER APP LIST				
TABLE KEY: 🚺 INC	LUDED		L	
OUR EXPERT PARTNERS				
GYM	mye	MYZONE	npe	




ECOFIT, Egym, MYE, lemarks and/or service e Health & Fitness LLC.

# Wexer

As a digital fitness market leader, our mission at Wexer is to make world-class exercise accessible to more people by harnessing the power of technology, while simultaneously ensuring traditional facilities remain at the very heart of thefitness experience.

# **SECTION 7**



#### WHAT WE'RE KNOWN FOR

**Customized Partner Solutions** World-Class Content **Ongoing Reliability** Innovation and Evolution of Technology **Trusted Partner** 

# **FITNESS ANYWHERE**



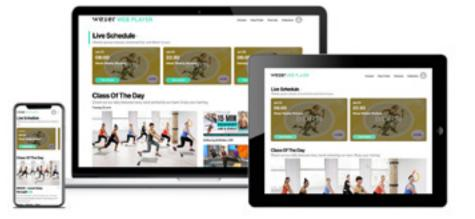
139

# wexer



### WEXER VIRTUAL

The world's leading fitness instructors. In your studio. On demand. Round the clock.




### WEXER SDK/API

The Wexer API and SDK unlock the content that resides in the Wexer ecosystem – the world-class content that we curate from our global content partners – so it can be extracted and dropped into your own digital ecosystems.



### WEB PLAYER AND APP

The Wexer Web Player is a white-labeled, web-based product that allows your members to stream exercise classes and content to any internet-enabled device, 24/7.





With historic roots in outdoor cycling, Schwinn's focus has always been on authenticity and quality. We brought the feel of the road to indoor cycling with the same expertise and education that drives the industry forward. Schwinn is an informational and educational source for all things Indoor Cycling.

# **SECTION 8**



# **RIDE AS ONE**

### WHAT WE'RE KNOWN FOR

High quality products A brand members are proud to use Products are ergonomically designed for proper movement A reliable brand Makes products that are fun to use A reputable, trustworthy company








#### THE Z BIKE

Powered by quantifiable metrics, accountability and an instructor who will push riders to be their best; the Schwinn Z Bike is for studios that focus on quantifiable metrics.


Featuring our Zone Console, the Z Bike's simplified design takes the intimidation out of power training by equalizing effort across a class. The LED located on the forks syncs with the rider's zone, giving the instructor a visual queue to coach. If zone's aren't your thing, instructors can choose to simplify the display with a reduced mode that turns off the zone training. But you can still light up the studio by selecting a static color mode that suits your mood...or your brand.

And whether you yearn for the feel of a road bike or the whisper-quiet smooth experience of an indoor bike, Schwinn's drive trains have been built to last. Both the Poly V and Carbon belts are engineered to be durable, tension-resilient and maintenance free. Choose the feel that will keep your members riding; Za for an authentic road feel or Zs for a smooth ride.




### THE X BIKE

#### SMARTER. FASTER. SAFER.



The Schwinn X Bike is for studios that focus on the experience. With zero on-board technology, the X Bike focuses on the instructor guided journey and invites the rider to come along for the ride.

And whether you yearn for the feel of a road bike or the whisper quiet smooth experience of an indoor bike, Schwinn's drive trains have been built to last. Both the Carbon and PolyV belts are engineered to be durable, tension-resilient and maintenance free. Choose the feel that will keep your members riding; Xa for an authentic road feel or Xs for a smooth ride.



Using patented 3D strain gauge technology, the 4iiii crank delivers accurate, reliable and consistent data. Trusted by the best athletes in the world, the same technology is now available to indoor riders. Whether it's tracking calories or in-depth power analysis, the 4iiii crank offers accurate results to help riders reach their full potential.

• Accurate within <1%

 Bluetooth Smart and ANT+ provides reliable connection to leaderboards, personal tracking apps, sport watches and consoles

• 1500 hours of battery life via 2 standard AA batteries



#### INSTRUCTOR TRAINING



In an ever-changing, global community it is important to meet our customers where they are. This is why we offer 3 ways for instructors to access our educational content. With Online (Remote Self-paced), Live Stream/Virtual, and Live/In-Person training options, instructors can enhance and upskill their coaching styles and elevate the member experiences.


#### SEE PAGES 152-157 FOR MORE ON OUR **EDUCATION OFFERINGS**



# THE Z CONSOLE

Group Cycling unites a diverse array of people seeking an elevated level of training and motivation. Our Z Console is uniquely qualified to meet the challenge. Powered by Schwinn Zone Training, instructors will love uniting a class with color, allowing members at both ends of the fitness spectrum to ride side by side with the same intensity, sense of accomplishment.

Schwinn's broad-based approach reduces the traditional number of Power and Heart Rate training zones to 4 to align with ratings of perceived exertion, creating more accessible and attainable programming for instructor and member alike. Zone-colored LED lights next to the flywheel displays each member's intensity, encouraging the class to Ride As One.



### **KEY FEATURES**

The integration of product and education means award-winning Master Instructors live inside each and every bike and the technology featured in our Z Console offers something or everyone.

Screen configuration allows instructors to get creative with class design; offering a more diverse and specialized schedule to members. Tying metrics to colors and recognizable graphics; instructors and members can focus on their goal at hand.

Built for growth, the Z Console is designed for progress and loaded with new tools to discover every class. Tools like FTP trophies to track personal best and fusion timers that challenge instructors to get creative with programming concepts.

### SCHWINN JOINS THE OPENHUB<sup>™</sup> FAMILY





#### **Zs Bike** 9-7510

- Smooth Poly V Drive Train •
- 4iiii® crank arm powermeter delivers accurate strain gauge power feedback to help riders train harder and smarter
- 6 Magnet Non-Contact Magnetic Resistance System
- Morse Taper pedals and bottom bracket for increased durability and ٠ reliability
- Frame Finish Powder Coated Aluminum ٠
- Zone Console Included •



#### **Overall Weight** 130 lb (59 KG)

Width 20.6" (525 mm)

### Length

42.5" (1076.5 mm)

### Za Bike 9-7520

- Authentic, Toothed Carbon Belt
- 4iiii® crank arm powermeter delivers accurate strain gauge power ٠ feedback to help riders train harder and smarter
- 6 Magnet Non-Contact Magnetic Resistance System ٠
- Morse Taper pedals and bottom bracket for increased durability and ٠ reliability
- Frame Finish Powder Coated Aluminum •
- Zone Console Included ٠



#### **Overall Weight** 130 lb (59 KG)

Width 20.6" (525 mm)

Length 42.5" (1076.5 mm)

#### **AC<sup>™</sup> Sport** 9-7340

- Carbon Blue™ durable toothed drive train provides an Authentic Cycling experience
- Magnetic Resistance Brake for zero drive train maintenance .
- Optional 4iiii® crank arm powermeter delivers accurate strain gauge • power feedback to help riders train harder and smarter.
- Optional Echelon2 Console provides immediate feedback to help riders train with results
- Morse Taper pedals for increased durability and reliability ٠
- Schwinn Fit System enables versatile seat and handlebar adjustments for refined positioning
- Frame Finish E-Coated & Powder Coated Steel •
- Seat Slider, Handlebars, Hardware Materials - Stainless Steel

#### **SC5** 9-7410

- Heavy Perimeter-Weighted Flywheel and quiet Poly-V belt Drive Train provide an Smooth Cycling experience
- Direct Pressure Brake Resistance
- Optional 4iiii® crank arm powermeter delivers accurate strain gauge power feedback to help riders train harder and smarter.
- Optional Echelon2 Console provides immediate feedback to help riders train with results
- Morse Taper pedals and bottom bracket for increased durability and reliability
- Multi-position handlebars accommodate a wide range of choreography
- Find your perfect riding position with easy micro seat and handlebar adjustments
- Frame Finish E-Coated & Powder Coated Steel
- Seat slider and handlebar materials Aluminum

### IC Classic 9-7420

- Chain drive using forged steel crank and ISIS oversized bottom bracket
- Heavy Perimeter-Weighted Flywheel .
- Direct Pressure Brake Resistance •
- Narrow Q-Factor
- Optional Cadence Pro Console
- Trapezoidal seat adjustment
- Frame Finish E-Coated & Powder Coated Steel

### **COMPATIBLE USER RANGE**

#### **User Height Range**

(All Bikes) 4'11" to 6'8" (150 cm to 203 cm)

#### Xs Bike 9-7480

- Smooth Poly V Drive Train •
- Integrated phone/tablet holder
- 6 Magnet Non-Contact Magnetic Resistance System •
- Morse Taper pedals and bottom bracket for increased durability and reliability
- Frame Finish Powder Coated Aluminum ٠



#### Xa Bike 9-7470

- Authentic, Toothed Carbon Belt •
- ٠ Integrated phone/tablet holder
- 6 Magnet Non-Contact Magnetic Resistance System
- Morse Taper pedals and bottom bracket for increased durability and reliability
- Frame Finish Powder Coated Aluminum



148

**SCHWINN / SECTION 8** 

Width 20.6" (525 mm)

> Length 42.5" (1076.5 mm)

**Overall Weight** 

130 lb (59 KG)

Width

20.6" (525 mm)

Length

42.5" (1076.5 mm)

**Overall Weight** 

130 lb (59 KG)





Width 20" (51 cm)

Length 50" (127 cm)

Height 50" (127 cm)



Width 21" (53 cm)

Length 55" (140 cm)

Height 46" (117 cm)



**Overall Weight** 114 lb (52 KG)

Width 20" (51 cm)

Length 43.5" (110 cm)

Height 46" (117 cm)

#### Max User Weight

(X and Z Bikes) 300 lb (136 KG) (AC Sport, SC5, IC Classic) 350 lb (159 KG)



# **YOUR RIDE** YOUR WAY



# **CUSTOMIZATION**

We know what it takes to build an authentic, meaningful brand experience. Our customization program is the perfect way to leverage all that hard work into creating an amazing group cycle experience. Whether your goal is creating a tranquil place to unwind or a high-energy disco ball clad club scene, our consultative approach will get you there.



Adding your logo can elevate a members' ride by immersing them into your brand experience. Decal placement options allow you to pick and choose what fits for your brand needs. Plus, we offer 19 colors that are sure to make your vision come to life. Let us design the right bike for you!

Triple Link pedals give users the freedom to choose between strapping in with the use of toe cages or using cycling shoes with pedal options for SPD<sup>®</sup> and Keo or SPD and Delta® compatible clips. Our pedals use a patent-pending threadless spindle that virtually eliminates the potential for the pedal spindle to break or back out of the crank. With easy installation and worry-free performance, we think it's the best thing to happen to pedals since the clip.







With optional accessories like Numbering Tags and Dumbbell Holders studios are able to get the most out of their bikes and maximize class variety.

# EDUCATION **SECTION 9**





D STAR TRAC

# **CREATING LEADERS** IN FITNESS

wexer

At Core Health & Fitness we believe that knowledge is power. With the world's greatest Master Instructors, we create the most personal, accessible and innovative instructor education programs available in the industry. With our award-winning teams, instructors can earn continuing education credits backed by global accreditation organizations like ACE AFAA, CIMSPA, NASM and REPS. Our courses transform passionate enthusiasts into thoughtful, empowered and skilled experts.

Your instructors can become certified in a variety of fitness programs including High Intensity Interval Training (HIIT), Indoor Cycling, BoxMaster, Strength Training and Cardio Training; helping you launch or optimize revenue generating programs.

By offering a robust selection of quality fitness programs and world class instructor training, we give facilities the opportunity to upskill their teams, expand their member base, retain existing members and open up new revenue opportunities. We are committed to developing cutting-edge programming and providing tools that can help any instructor elevate their teaching performance and member experience.

We also know, in an ever-changing, global community it is important to meet our customers where they are. This is why we offer 3 ways for instructors to access our educational content:

> 2. LIVE STREAM/VIRTUAL **3. LIVE/IN PERSON**

2023 | CORE HEALTH & FITNESS







### 

# 1. ONLINE (REMOTE/SELF PACED LEARNING)



# **EDUCATION OFFERINGS**

#### **ONLINE: REMOTE/SELF PACED LEARNING COURSES**

Hosted on Inspire360.com, our Online Courses are self-paced and pre-recorded, allowing instructors to sign-up for and complete a course at their own pace. They are crafted in modules so that content can be watched in one sitting or incrementally, and each module is followed by a short quiz. Once the course has been completed and final exam passed, a certificate of completion including continuing education credits is attached. Once certified there are no additional requirements to maintain certification.

- Schwinn Classic Certification
- Schwinn Performance and Periodization Workshop
- HIIT Functional Training Certification by StairMaster
- Strength Training Specialist Training Program by Nautilus
- Cardio Coach Specialty Training Course by Star Trac

#### INSTRUCTORS CAN REGISTER AT COREHANDF.INSPIRE360.COM

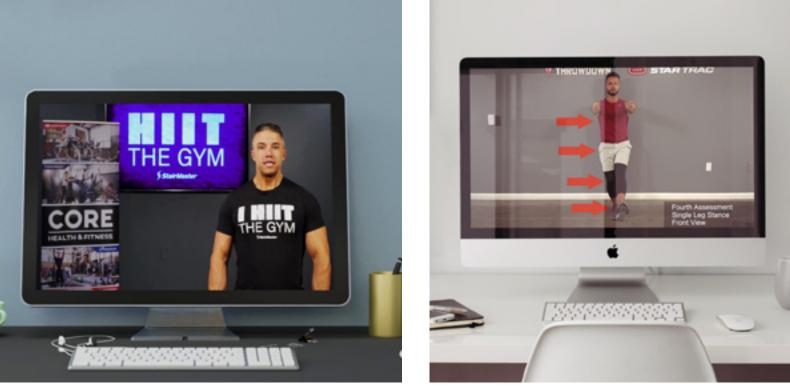
#### LIVE: VIRTUAL LEARNING


Virtual Learning opportunities are events managed by Core or as part of fitness conventions with whom we partner, such as SCW, DCAC, PNW, IDEA or canfitpro. These virtual events do not require access to fitness equipment and our coaching principles, while written specifically for a particular modality, apply to all formats of coaching!

Our virtual ride or workout demos offer attendees an amazing opportunity to hyper-focus on the coaching, cueing, and execution of the experience created by our Master Instructors; allowing attendees a unique perspective to see how the coach really impacts the class. Workshops and Certifications offered:

- Schwinn Classic Instructor Program
- Schwinn Power Instructor Program
- Schwinn Indoor Cycling Workshops take deep dives into specific subject matter or trends
- Hybrid 2-Day Schwinn Certification (Only available in EMEA Region)
- HIIT Instructor Program by StairMaster
- Strength Training Specialist Training Program by Nautilus
- Cardio Coach Specialty Training by Star Trac
- BoxMaster Training Program
- REGISTER FOR EVENTS IN YOUR REGION BY VISITING COREHANDF.COM









# **EDUCATION OFFERINGS**

#### LIVE: IN-PERSON CERTIFICATIONS AND WORKSHOPS

Live, In-Person opportunities are events managed by Core and can be part of a fitness convention with whom we partner, such as SCW, DCAC, PNW, IDEA or canfitpro. We also offer facilities and clubs the opportunity to host an on-site training day. Providing a personal training day for their instructor teams while providing an opportunity to recruit new team members. Our Live In-Person Certifications cover multiple fitness modalities and offer an interactive, in-person memorable and empowering experience.

- HIIT Functional Training Certification by StairMaster
- Strength Training Specialist Training by Nautilus
- Cardio Coach Specialty Training Course by Star Trac
- Schwinn Performance and Periodization Workshop
- Schwinn Classic Instructor Program
- Schwinn Power Instructor Program
- Hybrid 2-Day Certification (Only available in EMEA Region)
- Schwinn Indoor Cycling Workshops that take deep dives into specific subject matter or trends

REGISTER FOR EVENTS IN YOUR REGION BY VISITING COREHANDF.COM

At Core, we put great value on instructor education, this is why we offer training programs for each one of our Brands; StairMaster, Throwdown, Nautilus, Star Trac and Schwinn. The training opportunities elevate your Instructors ability to bring your facilities to life. To learn more, visit <u>corehandf.com/certification</u>









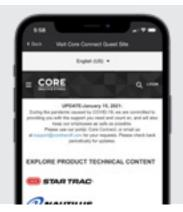
# CORE **HEALTH & FITNESS**

# CUSTOMER SERVICE

Support is more than just something we offer, it's what we do best. We proudly offer world-class services to more than 90 countries around the globe with a team that truly partners with you to support all of your service needs, both pre and post-sale. In the end, our goal is to keep your facility operating at maximum capacity with little equipment downtime.

# **SECTION 10**

#### **CORE CONNECT**



Get world class support for all of our brands with our Core Connect portal, a platform that simplifies the process for warranty registration, preventive maintenance, service requests, parts orders and allows you to get help with your general inquiries.

#### SCAN TO DOWNLOAD CORE CONNECT APP



options.

PPLE APP STORE

GOOGLE PLA



#### **CORE ADVANTAGE**



Our preventative maintenance program, Core Advantage, will help preserve your equipment as excessive use takes its toll and ensures the longest possible life of your products while reducing downtime. We offer programs for all aspects of gym equipment, in every category and for every Core Health & Fitness brand. Core Advantage provides the industry's most complete programs; including one-time, semi-annual, and quarterly

#### **BENEFITS OF CORE HEALTH & FITNESS CUSTOMER SERVICE**

connect.corehandf.com for preventative maintenance schedules, owner's manuals, and other online support

**Customer Support Center** offering live chat and phone support from 6am to 5pm PST

Network of 600+ factorytrained, annually-certified service providers

In-service seminars for staff

SCAN THE QR CODE ABOVE TO LEARN MORE ABOUT OUR WORLD-CLASS CUSTOMER SERVICE

### FOLLOW US ON SOCIAL MEDIA

#### **Core Health & Fitness**



Star Trac

StairMaster

(ဝ

Schwinn

႞႞

Nautilus

(0)

Throwdown

 $(\mathbf{O})$ 

Wexer

GLOBAL SUPPORT CENTER 4400 NE 77th Avenue, Suite 250 Vancouver, WA 98662 Tel: +1(888) 678-2476 GLOBAL INNOVATION CENTER 20 Empire Drive Lake Forest, California 92630 Tel: +1 (800) 228-6635 EMEA SUPPORT CENTER Unit 4, The Gateway Centre, High Wycombe Buckinghamshire HP12 3SU Tel: +44 (0) 1494 688260

#### **ASIA PACIFIC**

25 North 2nd Road Xinglin, Jimei District Xiamen, China 361022 Tel: +86 (0) 592 624 8296

**GERMANY** Fraunhoferstr. 22 82152 Planegg, Germany <u>Tel: +49 89 21</u>89800 POLAND Unit 4, The Gateway Centre, High Wycombe Buckinghamshire HP12 3SU Tel: +34 934808540

#### BRAZIL

Rua São Luiz Gonzaga, N. 1791, suite 1817 Benfica, Rio de Janeiro, 20910-065, Brazil Tel: +55 (19) 3837 3047

©2023 Core Health & Fitness LLC. All rights reserved. Star Trac, the Star Trac logo and StairMaster are registered trademarks of Core Health & Fitness, LLC. Schwinn and Nautilus are registered trademarks of Nautilus Inc. used under license to Core Health & Fitness LLC. Throwdown is a registered trademark of Throwdown Industries, LLC. #21-00664